

# **Lane County**

## Tax Distribution Detail

For September 01 - 30, 2021

Funds Distributed on October 13, 2021





To all Lane County Taxing Districts:

Below is a summary, and detailed documents, showing the amount paid to your district either by LGP deposit or by ACH on October 13, 2021 for taxes collected 09/01/21 through 09/30/21. This includes Interest Income along with under \$10 over payments and long/short payments

The summary sheets are in alphabetical order however you may notice we have combined information for those of you who collect for multiple districts.

To find your detailed Fund Revenue Distribution sheet(s), please do a search (**Ctrl+F**) for your specific identifying fund-code located to the left of your district name. If you need to search for multiple districts, utilize Adobe's prior screen navigation keyboard shortcut (**Alt + Left Arrow**) which acts as a browser "back" button.

These reports are also available on our website at <a href="https://lanecounty.org/cms/One.aspx?">https://lanecounty.org/cms/One.aspx?</a>
<a href="mailto:portalId=3585881&pageId=4082568">portalId=3585881&pageId=4082568</a>

If you have any questions please contact:

- Robert Tintle at robert.tintle@lanecountyor.gov
- Crystal Nevins at crystal.nevins@lanecountyor.gov

<sup>\*</sup>Please note: Since early 2017, Lane County has posted all tax distribution reports online. Please note that Lane County will no longer be providing year end summary reports. All distribution information will be available at our website anytime. Please contact us if you need any assistance navigating to our website or obtaining your districts detailed information.



Fund-Code 45-4114	District Name Alsea School District 7J	Tax Distribution	CG UR Taxes	Interest Income 0.02	Long/Short Payments 0.02	Overpayments under \$10.00	<u>Total</u>
60-6004		249.27	-		0.32	0.01	249.95
	Bailey Spencer Rural Fire Protection District		-	0.35			
45-4052 47-4521	Bethel School District 52 Bethel School District 52 Bond	31,411.38 9,003.21	-	40.72 14.93	37.03 13.58	0.75 0.27	31,489.88 9,031.99
45-4090	Blachly School District	575.46	_	0.77	0.70	0.01	576.94
67-6705	Blue River Water District	38.95	-	0.06	0.05	-	39.06
		1,297.78	-	1.99		0.04	
50-5005	City of Coburg		-		1.81		1,301.62
50-5006	Coburg Urban Renewal	671.47	-	0.96	0.87	0.02	673.32
50-5010	City of Cottage Grove	8,485.22	-	12.07	10.98	0.22	8,508.49
50-5015	City of Creswell Creswell Urban Renewal	1,811.46	-	2.59	2.36	0.05	1,816.46
50-5160		7.46	-	0.04		-	7.54
50-5030 50-5031	City of Eugene Eugene Urban Renewal Downtown	219,689.13 4,304.56	-	314.32 6.13	285.85 5.58	5.77 0.11	220,295.07 4,316.38
50-5031	Eugene Urban Renewal Riverfront	4,375.68	-	7.29	6.63	0.13	4,389.73
50-5032	Eugene Urban Renewal SL Downtown	23.57	-	-	-	-	23.57
50-5037	Eugene 10	0.14	-	-	-	-	0.14
50-5036 50-5038	Eugene Tax 13 Eugene TD93-06	0.31				-	0.31
50-5034	Eugene Urban Renewal Special Levy-Riverfront	6.13	-	-		<u> </u>	6.13
50-5039	City of Eugene-Eug93-06TD	0.19	-	-	-	-	0.19
50-5041	City of Eugene-Eug97-05	0.10	-	-	-	-	0.10
50-5035	City of Florence	4,959.62	-	6.98	6.35	0.13	4,973.08
50-5042	City of Florence - Local Option	0.04	-	-	-	-	0.04
50-5040	City of Junction City	4,804.10	-	6.97	6.33	0.13	4,817.53
50-5045	City of Lowell	260.81	-	0.37	0.33	0.01	261.52
50-5050	City of Oakridge	1,912.67	-	2.70	2.45	0.05	1,917.87
50-5055	City of Springfield	57,947.37	-	83.76	76.18	1.54	58,108.85
50-5057	Glenwood Urban Renewal Dist.	1,737.14	-	2.53	2.30	0.05	1,742.02
50-5056	Springfield Downtown UR	1,185.11	-	2.00	1.82	0.04	1,188.97
81-8101 81-8102	Lane County Metropolitan WW Ser District LANE COUNTY MWWSDIL	34.98	-		-	-	34.98
50-5060	City of Veneta	2,893.98	_	4.12	3.74	0.08	2,901.92
50-5065	City of Westfir	233.08		0.32	0.30	0.01	233.71
			-				
60-6008	Coburg Rural Fire Protection District Coburg RFPD - Bond	1,094.81	-	1.71	1.55	0.03	1,098.10 41.34
45-4040	Creswell School District 40	9,565.65	_	11.89	10.81	0.22	9,588.57
	Creswell Water Control District	3.44		0.01	0.01		3.46
67-6707			-			-	
45-4066 05-0000	Crow-Applegate-Lorane School District 66  Lane Education Service District	3,121.08 13,769.26	-	4.41 18.37	4.01 16.70	0.08	3,129.58 13,804.67
45-4071	Lowell School District 71	2,508.62		3.62	3.29	0.07	2,515.60
45-4079	Marcola School District 79J	2,370.27	-	3.19	2.90	0.06	2,376.42
68-9010	Dearborn Island Water Control	9.63	-	0.01	0.01	-	9.65
60-6020	Dexter Rural Fire Protection District	637.39	-	0.90	0.82	0.02	639.13
74-0000	Dexter Sanitary Dist.	15.89	-	0.03	0.03	-	15.95
60-6028	Eugene Rural Fire Protection District	685.15	_	0.98	0.89	0.02	687.04
45-4004	Eugene School District 4J	220,687.93		312.12	283.84	5.73	221,289.62
69-6925	Fern Ridge Library District	1,185.30	-	1.74	1.58	0.03	1,188.65
45-4028	Fern Ridge School District 28J	12,070.91	-	15.92	14.48	0.29	12,101.60
68-6830	Fertile District Improvement	2.56	-	-	-	-	2.56
67-6710	Glenwood Water District	330.84	-	0.43	0.39	0.01	331.67
60-6032	Goshen Rural Fire Protection District	1,142.27	-	1.35	1.23	0.02	1,144.87
60-6048	Pleasant Hill Rural Fire Protection District	712.17	-	1.01	0.92	0.02	714.12
45-4155	Harrisburg School District 7	390.92	-	0.45	0.41	0.01	391.79
45-4055	Harrisburg School District/Wyatt	0.25	-	0.16	- 0.14		0.25
47-4111	HARRISBURG SCHOOL DISTRICT	54.50	-	0.16	0.14	-	54.80



Fund-Code	District Name	Tax Distribution	CG UR Taxes	Interest Income	Long/Short Payments	Overpayments under \$10.00	<u>Total</u>
60-6034	Hazeldell Fire District	281.73	-	0.40	0.37	0.01	282.51
67-6715	Heceta Water District	18.08	-	-	-	-	18.08
60-6036	Junction City Rural Fire Protection District	2,362.34	-	3.40	3.09	0.06	2,368.89
45-4069	Junction City School District 69	12,928.62	-	17.69	16.08	0.32	12,962.71
68-6835	Junction City Water Control District	490.93	-	0.70	0.64	0.01	492.28
68-6836	Junction City Water Control District-SPECIAL	64.72	-	0.09	0.08	-	64.89
60-6039	Lake Creek Rural Fire Protection District	213.51	-	0.30	0.27	0.01	214.09
60-6086	Lake Creek RFPD - GAP Bond	0.01	-	-	-	-	0.01
48-4180	Lane Community College	54,115.89	-	79.93	72.69	1.47	54,269.98
24-1789	LANE COUNTY General Fund	79,975.05	-	106.51	96.86	1.96	80,180.38
24-1900 15-1715	LANE COUNTY General Fund (Late file penalty)  LANE COUNTY OPERATING GENERAL FUND	667.87	-	1.07	0.98	0.02	669.94
290-170	Lane County Local Option	30,809.52	-	46.28	42.06	0.86	30,898.72
30-0690	Lane County	- 206.60	-	-	-	-	-
36-1706 67-6720	Lane County General Obligation Bonds  Mapleton Water District	206.60	-			-	206.60
56-0001	CAFR Interest Tier 1&2	100,769.69	-	-	-	-	100,769.69
24-0109	Lane County Misc Fees	109,669.70	-	-	-	-	109,669.70
242-576	Lane County Ext Svc Local Option - OSU	852.53	-	1.26	1.15	0.02	854.96
60-6040	Lane Fire Authority	7,407.69	-	11.73	10.67	0.22	7,430.31
60-6030	Lane County Fire District #1	888.37	-	-	-	-	888.37
69-6950	Lane Library District	751.58	-	1.07	0.98	0.02	753.65
45-4143	Lincoln County School District 143	466.19	-	0.62	0.57	0.01	467.39
45-4165	Lincoln County School District 165	0.19	-	-	-	-	0.19
45-4170	Linn-Benton-Lincoln ESD	55.97	-	0.07	0.07	-	56.11
60-6042	Lorane Rural Fire Protection District	196.98	-	0.27	0.24	-	197.49
60-6044	Lowell Rural Fire Protection District	864.12 0.01	-	1.23	1.12	0.02	866.49
60-6087	Lowell RFPD - GAP Bond						0.01
57-0000	Manufactured Structure Ombudsman Fee	84.40	-	0.11	0.10	-	84.61
60-6060	Mapleton Fire Department	189.78	-	0.22	0.20	-	190.20
45-4032	Mapleton School District 32	1,581.63	-	2.13	1.94	0.04	1,585.74
67-6725	Marcola Water District	21.28	-	0.03	0.03	-	21.34
60-6072	McKenzie Fire & Rescue	2,669.41	-	3.98	3.62	0.07	2,677.08
62-6072	McKenzie RFPD - Bond	0.36	-	-	-	-	0.36
67-6727 73-6727	McKenzie Palisades Water Supply Corp Water District Bond Retirement	11.09	-	0.02	0.01		11.12
45-4068	McKenzie School District 68	3,717.84		4.55	4.14	0.08	3,726.61
60-6045	Mohawk Valley Rural Fire Protection District	1,319.40	-	2.00	1.82	0.04	1,323.26
			-				
60-6046	Monroe Rural Fire Protection District	54.39	-	0.07	0.07	-	54.53
45-4102	Monroe School District 1J	141.65	-	0.19	0.17	-	142.01
64-0000	Noti Lighting	0.33	-	-	-	-	0.33
45-4076	Oakridge School District 76	2,980.88	-	3.99	3.63	0.07	2,988.57
55-0000	Oregon Dept. of Forestry	480.62	-	0.71	0.64	0.01	481.98
55-0001 55-0002	Oregon Dept. of Forestry Oregon Dept. of Forestry	538.10 810.92	-	0.82 1.16	0.75 1.05	0.02	539.69 813.15
55-0003	Oregon Dept. of Forestry	1,044.92	-	1.49	1.36	0.03	1,047.80
45-4001	Pleasant Hill School District 1	8,041.05	-	10.78	9.80	0.20	8,061.83
75-0000	Port of Siuslaw	571.80	-	0.81	0.74	0.01	573.36
67-6735	Rainbow Water & Fire District	2,662.63	-	3.75	3.41	0.07	2,669.86
70-7010	River Road Park & Rec District	3,442.42	-	4.82	4.38	0.09	3,451.71
70-7011	River Road Park & Rec GAP Bond	0.01	-	-	-	-	0.01
68-6845	River Road Water Control Subdistrict 1	23.78	-	0.03	0.03	-	23.84
67-6740	River Road Water District	1,794.16	-	2.51	2.29	0.05	1,799.01
		,			· · ·	•	,



Fund-Code	District Name	Tax Distribution	CG UR Taxes	Interest Income	Long/Short Payments	Overpayments under \$10.00	Total
60-6052	Santa Clara Rural Fire Protection District	1,884.60	-	2.65	2.41	0.05	1,889.71
67-6900	Shangri La Water District	95.48	-	0.13	0.12	-	95.73
69-6975	Siuslaw Public Library District	1,760.65	-	2.49	2.26	0.05	1,765.45
60-6056	Siuslaw Rural Fire Protection District	4,044.37	-	6.72	6.11	0.12	4,057.32
45-4097	Siuslaw School District 97J	17,905.16	-	21.60	19.65	0.40	17,946.81
60-6065	South Lane Co. Fire & Rescue	6,283.33	-	9.07	8.25	0.17	6,300.82
60-6064	South Lane Co. Fire Protection District	5.46	-	-	-	-	5.46
60-6012	South Lane Co. Fire & Rescue(Creswell RFPD)	3.95	-	-	-	-	3.95
45-4045	South Lane School District 45J	18,537.70	-	25.02	22.75	0.46	18,585.93
45-4019	Springfield School District 19	63,213.17	-	83.92	76.32	1.54	63,374.95
60-6068	Swisshome Deadwood Rural Fire Protection District	120.18	-	0.19	0.17	-	120.54
60-6075	Upper McKenzie Rural Fire Protection District	427.71	-	0.62	0.56	0.01	428.90
50-5043	Urban Renewal-City of Florence	866.90	-	1.34	1.22	0.02	869.48
50-5061	Veneta Urban Renewal Agency	1,313.58	-	1.89	1.72	0.03	1,317.22
65-0000	Western Lane Ambulance District	2,739.23	-	3.90	3.55	0.07	2,746.75
60-6080	Willakenzie Rural Fire Protection District	1,029.44	-	1.44	1.31	0.03	1,032.22
70-7020	Willamalane Park & Rec District	20,222.26	-	27.83	25.31	0.51	20,275.91
70-7021	Willamalane Park & Rec District - GAP Bond	0.04	-	-	-	-	0.04
60-6084	Zumwalt Rural Fire Protection District	568.83	-	0.79	0.72	0.01	570.35
Total	Double (TV 21 Level Linit Me) A fingurer	1,205,602.50	-	1,396.68	1,270.16	25.65	1,208,294.99

Total
OSU Accounts Payable (FY 21 Legal Limit Met) Adjustment
June - August Taxes (Including Comcast Refund)
Total Scheduled Tax Distribution (Report Total):

1,205,602.50

## **MEMORANDUM**

TO:

Department of Finance & Management Services

FROM:

Daniela Urbatzka, Property & Tax Manager

Department of Assessment & Taxation

SUBJECT:

Distribution of Small Overpayments to Taxing Districts

DATE:

August 18, 2021

In accordance with ORS 311.806(6), please distribute \$25.65 to the taxing districts of Lane County in the same manner that the other taxes are distributed for the 2020-21 tax year. This total represents overpayments equaling \$10.00 or less, which are not required to be refunded.

Daniela Urbatzka, Property & Tax Manager

trans_dtm	receipt_number	payer	balan	ce_amt
4/5/21 10:52 AM	3934376	HODGES SCOTT J OR LAVANDA	\$	1.01
6/22/21 2:35 PM	4310030	U.S. BANK LOCKBOX SERVICES	\$	2.87
2/26/21 11:46 AM	4498876	U.S. BANK LOCKBOX SERVICES	\$	3.33
6/22/21 2:35 PM	4310030	U.S. BANK LOCKBOX SERVICES	\$	4.60
6/22/21 2:35 PM	4310030	U.S. BANK LOCKBOX SERVICES	\$	6.03
4/5/21 10:52 AM	3956752	RODDEN EUNICE E	\$	7.80
11/5/20 3:55 PM	4746023	LCT-TUI ONSITE PAYMENT	\$	0.01
		Total	\$	25.65

## MEMORANDUM

TO:

Department of Finance & Management Services

FROM:

Daniela Urbatzka, Property & Tax Manager

Department of Assessment & Taxation

SUBJECT:

Distribution of Long/short payments to Taxing Districts

DATE:

August 17, 2021

In accordance with ORS 311.806(6), please distribute \$1,270.16 to the taxing districts of Lane County in the same manner that the other taxes were distributed for the period July 1, 2020 through June 30, 2020. This total represents the net overage of the long/short tax payments for the period which is not required to be refunded.

Daniela Urbatzka, Property & Tax Manager



Run: 10/5/2021 7:33:18 AM

## LANE COUNTY

### Fund Revenue Distribution For Period

District	Fund	Account	Description	Year	Period Revenue
LANE CO	OUNTY				
	24-1789	LANE COUNTY			
		24-1789-27101	Revenue	2020	\$16,898.54
				2019	\$14,365.14
				2018	\$11,717.03
				2017	\$9,535.13
				2016	\$4,876.54
				2015	\$3,665.19
				2014	\$44.34
				2013	\$113.30
				2012	\$0.51
				2011	\$125.03
				2010	\$119.00
				2009	\$108.93
				2008	\$119.66
				2004	\$2.42
				1998	\$7.49
				1997	\$104.56
		24-1789-27102	Interest Revenue	2020	\$2,206.26
				2019	\$2,612.96
				2018	\$3,376.05
				2017	\$3,920.55
				2016	\$2,678.14
				2015	\$2,522.12
				2014	\$33.56
				2013	\$98.54
				2012	\$0.50
				2011	\$137.22
				2010	\$143.80
				2009	\$143.98
				2008	\$172.49
				2004	\$4.58
				1998	\$0.00
				1997	\$279.38
		24-1789-27103	Refund Interest Revenue	2021	(\$157.89)
				Fund Total:	\$79,975.05
	24-1900	LATE FILING PENALTIES			
		24-1900-27101	Revenue	2020	\$170.38
				2019	\$125.23
				2018	\$94.94
				2017	\$67.73
				2016	\$36.48
				2015	\$25.36
				2014	\$0.31
				2013	\$0.79
				2011	\$1.06
				2010	\$1.07
				2009	\$1.02
				2008	\$1.05
				2004	\$0.02
		24-1900-27102	Interest Revenue	2020	\$22.24
				2019	\$22.80
				2018	\$27.37
					,



### Fund Revenue Distribution For Period

District	Fund	Account	Description	Year	Period Revenue
		24-1900-27102	Interest Revenue	2017	\$27.86
				2016	\$20.03
				2015	\$17.45
				2014	\$0.24
				2013	\$0.69
				2011	\$1.17
				2010	\$1.29
				2009	\$1.35
				2008	\$1.50
				2004	\$0.03
		24-1900-27103	Refund Interest Revenue	2021	(\$1.59)
				Fund Total:	\$667.87
	242-576	6015 LANE COUNTY EXT SVC LO	OCAL OPTION	i and i otali	φοστ.στ
		242-5766015-27101	Revenue	2020	\$200.08
				2019	\$169.91
				2018	\$138.60
				2017	\$112.98
				2016	\$57.70
		242-5766015-27102	Interest Revenue	2020	\$26.09
		242-3760013-27102	interest Revenue		
				2019	\$30.94
				2018	\$39.95
				2017	\$46.46
				2016	\$31.69
		242-5766015-27103	Refund Interest Revenue	2021	(\$1.87)
				Fund Total:	\$852.53
	290-170				
		290-1706-27101	Revenue	2020	\$7,334.90
				2019	\$6,231.06
				2018	\$4,756.76
				2017	\$2,861.65
				2016	\$1,461.12
				2015	\$1,580.62
				2014	\$19.04
				2013	\$48.23
		290-1706-27102	Interest Revenue	2020	\$957.66
				2019	\$1,133.40
				2018	\$1,370.56
				2017	\$1,176.65
				2016	\$802.43
				2015	\$1,087.62
				2014	\$14.41
				2013	\$41.94
		290-1706-27103	Refund Interest Revenue	2021	(\$68.53)
					<del></del>
	36-1706	LANE COUNTY - BOND		Fund Total:	\$30,809.52
	55 1150	36-1706-27101	Revenue	2014	\$3.65
		30 1.00 2.1101	110701140	2013	\$9.61
					\$0.04
				2012	
				2011	\$11.24
				2010	\$10.49
				2009	\$10.03
				2008	\$11.36



### Fund Revenue Distribution For Period

District	Fund	Account	Description	Year	Period Revenue
		36-1706-27101	Revenue	2004	\$0.25
				1998	\$1.15
				1997	\$22.45
		36-1706-27102	Interest Revenue	2014	\$2.76
				2013	\$8.35
				2012	\$0.04
				2011	\$12.34
				2010	\$12.68
				2009	\$13.26
				2008	\$16.44
				2004	\$0.47
				1998	\$0.00
				1997	\$59.99
				Fund Total:	\$206.60
	64-0000		_		
		64-0000-27101	Revenue	2018	\$0.09
				2016	\$0.11
				2015	\$0.08
		64-0000-27102	Interest Revenue	2016	\$0.02
				2015 1997	\$0.02 \$0.01
				<del>-</del>	
				Fund Total:	\$0.33
				District Total:	\$112,511.90
				Totals by Year: 2021	(\$229.88)
				2020	\$27,816.15
				2019	\$24,691.44
				2018	\$21,521.35
				2017	\$17,749.01
				2016	\$9,964.26
				2015	\$8,898.46
				2014	\$118.31
				2013	\$321.45
				2012	\$1.09
				2011	\$288.06
				2010	\$288.33
				2009	\$278.57
				2008	\$322.50
				2004	\$7.77
				1998	\$8.64
				1997	\$466.39



### Fund Revenue Distribution For Period

District	Fund	Account	Description	Year	Period Revenue
LANE C	OUNTY -	- MISCELLANEOUS REVENUE			
	01-900	0 PREPAYMENTS			
		01-9000-27101-011	Prepay Suspense	2021	\$1,188.69
		01-9000-27101-020	Prepay Exempt Transfer	2021	\$1,108.85
		01-9000-27101-022	Prepay Personal	2021	\$2,235.96
		01-9000-27101-023	Prepay Manufactured Structure	2021	\$35,052.31
		01-9000-27101-024	Prepay Plat	2021	\$25,542.59
		01-9000-27101-025	Prepay Farm Deferrals	2021	\$16,817.64
		01-9000-27101-032	Prepay Forest	2021	\$4,077.65
		01-9000-27101-033	Prepay Clerical Error	2021	\$891.45
				Fund Total:	\$86,915.14
	1001	REFUNDS & OVER/SHORT			
		01-0000-11002	Over and Short	2021	\$7.94
		01-0000-27105	Refund	2021	(\$22,740.15)
				Fund Total:	(\$22,732.21)
	24-000	0 LC - REVENUE			
		24-0000-27101	Revenue	2020	\$440.77
				2019	\$120.00
				2018	\$120.00
				2017	\$14,881.12
				2016	\$6,111.96
				2015	\$12,752.90
				2014	\$20.00
				1998	\$15.00
		24-2710450-46652	Warrant Recording Fee Revenue	2020	\$705.23
				2019	\$192.00
				2018	\$192.00
				2017	\$128.00
				2016	\$47.24
				2015	\$32.00
				2014	\$32.00
		24-2710460-46652	HCSD Recording Fee Revenue	2016	\$31.00
			3	2015	\$21.00
				2014	\$21.00
				Fund Total:	\$35,863.22
	24-010	9 LC - MISC FEES			
		24-0109-43350-020	Late Filing Fees	2021	\$1,326.30
		24-0109-43370-040	Foreclosure Fee	2016	\$2,025.00
				2015	\$5,600.00
		24-0109-44450-020	Public Information(PTM)	2021	\$112.25
		24-0109-44450-080	Public Information(Appraisal)	2021	\$85.00
		24-0109-46684-020	AT Application Fee	2021	\$300.00
		24-0109-48985-040	Bank Return Item Fee	2020	\$70.00
		5.00 .0000 510	24	2019	\$105.00
				Fund Total:	\$9,623.55



### Fund Revenue Distribution For Period

From 09-01-2021 To 09-30-2021

District	Fund	Account	Description	Year	Period Revenue
				District Total:	\$109,669.70
				Totals by Year: 2021	\$66,006.48
				2020	\$1,216.00
				2019	\$417.00
				2018	\$312.00
				2017	\$15,009.12
				2016	\$8,215.20
				2015	\$18,405.90
				2014	\$73.00

1998

\$15.00



Run: 10/5/2021 7:33:18 AM

## LANE COUNTY

### Fund Revenue Distribution For Period

District	Fund	Account	Description	Year	Period Revenue
STATE (	OF OREG	ON			
	56-0000	CAFR INTEREST TIER 1			
		56-0000-27102	Interest Revenue	2020	\$11,920.34
				2019	\$13,149.61
				2018	\$12,730.87
				2017	\$14,950.74
				2016	\$8,756.78
				2015	\$8,299.84
				2014	\$173.63
				2013	\$506.19
				2012	\$2.49
				2011	\$675.51
				2010	\$718.54
				2009	\$734.04
				2008	\$862.47
				2004	\$23.13
				1998	\$0.00
				1997	\$1,357.42
				Fund Total:	\$74,861.60
	56-0001				
		56-0001-27102	Interest Revenue	2020	\$4,128.41
				2019	\$4,583.62
				2018	\$4,432.21
				2017	\$5,158.73
				2016	\$2,975.41
				2015	\$2,814.62
				2014	\$61.52
				2013	\$181.26
				2012	\$0.89
				2011	\$246.38
				2010	\$263.35
				2009	\$265.75
				2008	\$303.88
				2004	\$8.59
				1998	\$0.00
				1997	\$483.47
				Fund Total:	\$25,908.09



### Fund Revenue Distribution For Period

From 09-01-2021 To 09-30-2021

istrict	Fund	Account	Description	Year	Period Revenue
			District 1	Total:	\$100,769.69
			Totals by Year: 2	2020	\$16,048.75
				2019	\$17,733.23
				2018	\$17,163.08
				2017	\$20,109.47
				2016	\$11,732.19
				2015	\$11,114.46
				2014	\$235.15
				2013	\$687.45
				2012	\$3.38
				2011	\$921.89
				2010	\$981.89
				2009	\$999.79
				2008	\$1,166.35
				2004	\$31.72

1998

1997

\$0.00

\$1,840.89



### Fund Revenue Distribution For Period

District	Fund	Account	Description	Year	Period Revenue
CITY OF	COBUR	lG			
	50-500	5 CITY OF COBURG			
		50-5005-27101	Revenue	2020	\$316.34
				2019	\$262.09
				2018	\$198.12
				2017	\$153.10
				2016	\$78.29
				2015	\$57.94
				2014	\$0.56
				2013	\$1.52
				2012	\$0.01
				2011	\$1.94
				2010	\$1.90
				2009	\$1.72
				2008	\$2.02
				2004	\$0.04
				1998	\$0.10
				1997	\$1.53
		50-5005-27102	Interest Revenue	2020	\$26.73
				2019	\$31.94
				2018	\$42.85
				2017	\$46.94
				2016	\$33.80
				2015	\$31.20
				2014	\$0.28
				2013	\$0.86
				2011	\$1.38
				2010	\$1.49
				2009	\$1.47
				2008	\$1.89
				2004	\$0.05
				1998	\$0.00
				1997	\$2.64
		50-5005-27103	Refund Interest Revenue	2021	(\$2.96)
				Fund Total:	\$1,297.78



Run: 10/5/2021 7:33:18 AM

## LANE COUNTY

### Fund Revenue Distribution For Period

From 09-01-2021 To 09-30-2021

District	Fund	Account	Description	Year	Period Revenue
				District Total	l: \$1,297.78
				Totals by Year: 2021	(\$2.96)
				2020	\$343.07
				2019	\$294.03
				2018	\$240.97
				2017	\$200.04
				2016	\$112.09
				2015	\$89.14
				2014	
				2013	
				2012	
				2011	
				2010	
				2009	
				2008	
				2004	
					*****

1998

1997

\$0.10

\$4.17



### Fund Revenue Distribution For Period

District	Fund	Account	Description	Year	Period Revenue
CITY OF	COTTA	GE GROVE			
	50-5010	0 CITY OF COTTAGE GROVE			
		50-5010-27101	Revenue	2020	\$1,915.55
				2019	\$1,619.06
				2018	\$1,318.99
				2017	\$1,073.05
				2016	\$552.88
				2015	\$415.77
				2014	\$5.08
				2013	\$12.92
				2012	\$0.06
				2011	\$14.74
				2010	\$13.98
				2009	\$12.55
				2008	\$13.91
				2004	\$0.25
				1998	\$0.94
				1997	\$15.64
		50-5010-27102	Interest Revenue	2020	\$161.78
				2019	\$197.13
				2018	\$285.17
				2017	\$328.75
				2016	\$238.66
				2015	\$224.01
				2014	\$2.49
				2013	\$7.28
				2012	\$0.04
				2011	\$10.48
				2010	\$10.93
				2009	\$10.73
				2008	\$12.97
				2004	\$0.30
				1998	\$0.00
				1997	\$27.03
		50-5010-27103	Refund Interest Revenue	2021	(\$17.90)
				Fund Total:	\$8,485.22



### Fund Revenue Distribution For Period

From 09-01-2021 To 09-30-2021

District	Fund	Account	Description	Year	Period Revenue
				District Total:	\$8,485.22
				Totals by Year: 2021	(\$17.90)
				2020	\$2,077.33
				2019	\$1,816.19
				2018	\$1,604.16
				2017	\$1,401.80
				2016	\$791.54
				2015	\$639.78
				2014	\$7.57
				2013	\$20.20
				2012	\$0.10
				2011	\$25.22
				2010	\$24.91
				2009	\$23.28
				2008	\$26.88
				2004	\$0.55

1998

1997

\$0.94

\$42.67



### Fund Revenue Distribution For Period

District	Fund	Account	Description	Year	Period Revenue
CITY OF	CRESW	/ELL			
	50-501	5 CITY OF CRESWELL			
		50-5015-27101	Revenue	2020	\$411.15
				2019	\$352.78
				2018	\$284.54
				2017	\$228.03
				2016	\$116.57
				2015	\$87.00
				2014	\$1.05
				2013	\$2.71
				2012	\$0.01
				2011	\$2.95
				2010	\$2.79
				2009	\$2.47
				2008	\$2.71
				2004	\$0.04
				1998	\$0.10
				1997	\$1.17
		50-5015-27102	Interest Revenue	2020	\$34.72
				2019	\$42.96
				2018	\$61.54
				2017	\$69.87
				2016	\$50.30
				2015	\$46.84
				2014	\$0.52
				2013	\$1.53
				2012	\$0.01
				2011	\$2.09
				2010	\$2.18
				2009	\$2.11
				2008	\$2.48
				2004	\$0.05
				1998	\$0.00
				1997	\$2.03
		50-5015-27103	Refund Interest Revenue	2021	(\$3.84)
				Fund Total:	\$1,811.46



Run: 10/5/2021 7:33:18 AM

## LANE COUNTY

### Fund Revenue Distribution For Period

From 09-01-2021 To 09-30-2021

District	Fund	Account	Description	Y	/ear	Period Revenue
				District T	otal:	\$1,811.46
				Totals by Year: 2	2021	(\$3.84)
				2	2020	\$445.87
				2	2019	\$395.74
				2	2018	\$346.08
				2	2017	\$297.90
				2	2016	\$166.87
				2	2015	\$133.84
				2	2014	\$1.57
				2	2013	\$4.24
				2	2012	\$0.02
				2	2011	\$5.04
				2	2010	\$4.97
				2	2009	\$4.58
				2	2008	\$5.19
					2004	\$0.09

1998

1997

\$0.10

\$3.20



### Fund Revenue Distribution For Period

District	Fund	Account	Description	Year	Period Revenue
CITY OF	EUGEN	E			
	50-503	0 CITY OF EUGENE			
		50-5030-27101	Revenue	2020	\$49,867.75
				2019	\$42,207.06
				2018	\$34,697.01
				2017	\$27,558.33
				2016	\$14,156.37
				2015	\$10,575.84
				2014	\$127.07
				2013	\$326.22
				2012	\$1.50
				2011	\$358.87
				2010	\$354.22
				2009	\$329.72
				2008	\$331.63
				2004	\$7.94
				1998	\$18.95
				1997	\$275.32
		50-5030-27102	Interest Revenue	2020	\$4,212.03
				2019	\$5,138.86
				2018	\$7,501.10
				2017	\$8,443.16
				2016	\$6,110.97
				2015	\$5,697.87
				2014	\$62.11
				2013	\$183.45
				2012	\$0.92
				2011	\$254.68
				2010	\$276.88
				2009	\$281.92
				2008	\$311.63
				2004	\$9.68
				1998	\$0.00
				1997	\$475.95
		50-5030-27103	Refund Interest Revenue	2021	(\$465.88)
				Fund Total:	\$219,689.13



### Fund Revenue Distribution For Period

From 09-01-2021 To 09-30-2021

District	Fund	Account	Description	Year	Period Revenue
				District Total:	\$219,689.13
				Totals by Year: 2021	(\$465.88)
				2020	\$54,079.78
				2019	\$47,345.92
				2018	\$42,198.11
				2017	\$36,001.49
				2016	\$20,267.34
				2015	\$16,273.71
				2014	\$189.18
				2013	\$509.67
				2012	\$2.42
				2011	\$613.55
				2010	\$631.10
				2009	\$611.64
				2008	\$643.26
				2004	\$17.62

1998

1997

\$18.95

\$751.27



### Fund Revenue Distribution For Period

District	Fund	Account	Description	Year	Period Revenue
CITY OF	FLORE	NCE			
	50-503	5 CITY OF FLORENCE			
		50-5035-27101	Revenue	2020	\$1,107.52
				2019	\$942.42
				2018	\$768.32
				2017	\$630.85
				2016	\$325.58
				2015	\$246.62
				2014	\$3.18
				2013	\$8.57
				2012	\$0.03
				2011	\$8.45
				2010	\$9.14
				2009	\$8.25
				2008	\$9.13
				2004	\$0.18
				1998	\$0.64
				1997	\$9.04
		50-5035-27102	Interest Revenue	2020	\$93.56
				2019	\$114.74
				2018	\$166.14
				2017	\$193.24
				2016	\$140.57
				2015	\$132.87
				2014	\$1.55
				2013	\$4.81
				2012	\$0.02
				2011	\$6.00
				2010	\$7.15
				2009	\$7.06
				2008	\$8.49
				2004	\$0.22
				1998	\$0.00
				1997	\$15.63
		50-5035-27103	Refund Interest Revenue	2021	(\$10.35)
				Fund Total:	\$4,959.62



#### Fund Revenue Distribution For Period

From 09-01-2021 To 09-30-2021

District Fund Description Year **Period Revenue** Account **District Total:** \$4,959.62 Totals by Year: 2021 (\$10.35)2020 \$1,201.08 2019 \$1,057.16 2018 \$934.46 2017 \$824.09 2016 \$466.15 2015 \$379.49 2014 \$4.73 2013 \$13.38 2012 \$0.05 2011 \$14.45 2010 \$16.29 2009 \$15.31 2008 \$17.62 2004 \$0.40

1998

1997

\$0.64

\$24.67



## Fund Revenue Distribution For Period

District	Fund	Account	Description	Year	Period Revenue
CITY OF	JUNCTI	ON CITY			
	50-5040	O CITY OF JUNCTION CITY			
		50-5040-27101	Revenue	2020	\$1,105.11
				2019	\$949.90
				2018	\$750.43
				2017	\$594.62
				2016	\$302.16
				2015	\$225.90
				2014	\$2.71
				2013	\$6.89
				2012	\$0.03
				2011	\$7.50
				2010	\$7.06
				2009	\$6.29
				2008	\$6.92
				2004	\$0.13
				1998	\$0.39
				1997	\$5.50
		50-5040-27102	Interest Revenue	2020	\$93.34
				2019	\$115.65
				2018	\$162.24
				2017	\$182.17
				2016	\$130.40
				2015	\$121.69
				2014	\$1.32
				2013	\$3.88
				2012	\$0.02
				2011	\$5.33
				2010	\$5.52
				2009	\$5.38
				2008	\$6.28
				2004	\$0.16
				1998	\$0.00
				1997	\$9.51
		50-5040-27103	Refund Interest Revenue	2021	(\$10.33)
				Fund Total:	\$4,804.10



Run: 10/5/2021 7:33:18 AM

## LANE COUNTY

### Fund Revenue Distribution For Period

From 09-01-2021 To 09-30-2021

District	Fund	Account	Description	Year	Period Revenue
			District 1	Total:	\$4,804.10
			Totals by Year: 2	2021	(\$10.33)
			2	2020	\$1,198.45
			2	2019	\$1,065.55
			2	2018	\$912.67
			2	2017	\$776.79
			2	2016	\$432.56
			2	2015	\$347.59
			2	2014	\$4.03
			2	2013	\$10.77
				2012	\$0.05
			2	2011	\$12.83
			2	2010	\$12.58
				2009	\$11.67
				2008	\$13.20
				2004	\$0.29
				-	, - : = -

1998

1997

\$0.39

\$15.01



### Fund Revenue Distribution For Period

District Fund	Account	Description		Year	Period Revenue
CITY OF LOWEL	L				
50-504	5 CITY OF LOWELL				
	50-5045-27101	Revenue		2020	\$58.19
				2019	\$49.97
				2018	\$40.57
				2017	\$33.34
				2016	\$17.20
				2015	\$12.90
				2014	\$0.15
				2013	\$0.41
				2011	\$0.45
				2010	\$0.42
				2009	\$0.36
				2008	\$0.40 \$0.01
				2004 1998	\$0.01 \$0.03
				1997	\$0.03 \$0.34
	50-5045-27102	Interest Revenue		2020	\$4.93
	30 3043 27 102	interest revenue		2019	\$6.10
				2018	\$8.77
				2017	\$10.20
				2016	\$7.41
				2015	\$6.97
				2014	\$0.08
				2013	\$0.23
				2011	\$0.32
				2010	\$0.33
				2009	\$0.31
				2008	\$0.37
				2004	\$0.01
				1998	\$0.00
				1997	\$0.58
	50-5045-27103	Refund Interest Revenue		2021	(\$0.54)
			Fund	l Total:	\$260.81
			District	t Total:	\$260.81
			Totals by Year:	2021	(\$0.54)
				2020	\$63.12
				2019	\$56.07
				2018	\$49.34
				2017	\$43.54
				2016	\$24.61
				2015	\$19.87
				2014	\$0.23
				2013	\$0.64
				2011	\$0.77
				2010	\$0.75
				2009	\$0.67
				2008	\$0.77
				2004	\$0.02
				1998	\$0.03
				1997	\$0.92
				1001	ψ0.32



### Fund Revenue Distribution For Period

District	Fund	Account	Description	Year	Period Revenue
CITY OF	OAKRII	OGE			
	50-505	0 CITY OF OAKRIDGE			
		50-5050-27101	Revenue	2020	\$428.23
				2019	\$367.27
				2018	\$296.05
				2017	\$242.10
				2016	\$124.18
				2015	\$93.60
				2014	\$1.22
				2013	\$3.16
				2012	\$0.01
				2011	\$3.61
				2010	\$3.48
				2009	\$3.15
				2008	\$3.44
				2004	\$0.07
				1998	\$0.26
				1997	\$3.74
		50-5050-27102	Interest Revenue	2020	\$36.14
				2019	\$44.69
				2018	\$63.97
				2017	\$74.18
				2016	\$53.58
				2015	\$50.44
				2014	\$0.60
				2013	\$1.78
				2012	\$0.01
				2011	\$2.56
				2010	\$2.72
				2009	\$2.69
				2008	\$3.18
				2004	\$0.09
				1998	\$0.00
				1997	\$6.47
		50-5050-27103	Refund Interest Revenue	2021	(\$4.00)
				Fund Total:	\$1,912.67



Run: 10/5/2021 7:33:18 AM

## LANE COUNTY

### Fund Revenue Distribution For Period

From 09-01-2021 To 09-30-2021

District	Fund	Account	Description	Year	Period Revenue
			District	Total:	\$1,912.67
			Totals by Year:	2021	(\$4.00)
				2020	\$464.37
				2019	\$411.96
				2018	\$360.02
				2017	\$316.28
				2016	\$177.76
				2015	\$144.04
				2014	\$1.82
				2013	\$4.94
				2012	\$0.02
				2011	\$6.17
				2010	\$6.20
				2009	\$5.84
				2008	\$6.62
				2004	\$0.16

1998

1997

\$0.26

\$10.21



### Fund Revenue Distribution For Period

District	Fund	Account	Description	Year	Period Revenue
CITY OF	SPRING	FIELD			
	50-505	CITY OF SPRINGFIELD			
		50-5055-27101	Revenue	2020	\$13,289.24
				2019	\$11,558.95
				2018	\$8,844.65
				2017	\$7,101.54
				2016	\$3,712.11
				2015	\$2,777.92
				2014	\$36.17
				2013	\$91.56
				2012	\$0.41
				2011	\$100.51
				2010	\$95.47
				2009	\$88.10
				2008	\$96.60
				2004	\$1.63
				1998	\$4.44
				1997	\$64.62
		50-5055-27102	Interest Revenue	2020	\$1,122.47
				2019	\$1,407.41
				2018	\$1,912.20
				2017	\$2,175.73
				2016	\$1,602.43
				2015	\$1,496.64
				2014	\$17.71
				2013	\$51.51
				2012	\$0.26
				2011	\$71.36
				2010	\$74.64
				2009	\$75.33
				2008	\$86.25
				2004	\$1.99
				1998	\$0.00
				1997	\$111.68
		50-5055-27103	Refund Interest Revenue	2021	(\$124.16)
				Fund Total:	\$57,947.37



#### Fund Revenue Distribution For Period

From 09-01-2021 To 09-30-2021

District Fund Description **Period Revenue** Account Year **District Total:** \$57,947.37 Totals by Year: 2021 (\$124.16) 2020 \$14,411.71 2019 \$12,966.36 2018 \$10,756.85 2017 \$9,277.27 2016 \$5,314.54 2015 \$4,274.56 2014 \$53.88 2013 \$143.07 2012 \$0.67 2011 \$171.87 2010 \$170.11 2009 \$163.43 2008 \$182.85 2004 \$3.62

1998

1997

\$4.44

\$176.30



### Fund Revenue Distribution For Period

District	Fund	Account	Description	Year	Period Revenue
CITY OF	VENET	A			
	50-506	0 CITY OF VENETA			
		50-5060-27101	Revenue	2020	\$653.03
				2019	\$553.12
				2018	\$451.01
				2017	\$373.41
				2016	\$187.26
				2015	\$140.94
				2014	\$1.69
				2013	\$4.28
				2012	\$0.02
				2011	\$5.07
				2010	\$4.76
				2009	\$4.03
				2008	\$4.37
				2004	\$0.07
				1998	\$0.20
				1997	\$2.74
		50-5060-27102	Interest Revenue	2020	\$55.17
				2019	\$67.31
				2018	\$97.55
				2017	\$114.39
				2016	\$80.86
				2015	\$75.95
				2014	\$0.83
				2013	\$2.41
				2012	\$0.01
				2011	\$3.60
				2010	\$3.72
				2009	\$3.45
				2008	\$4.02
				2004	\$0.08
				1998	\$0.00
				1997	\$4.73
		50-5060-27103	Refund Interest Revenue	2021	(\$6.10)
				Fund Total:	\$2,893.98



### Fund Revenue Distribution For Period

From 09-01-2021 To 09-30-2021

District	Fund	Account	Description	Yea	ar I	Period Revenue
				District Total	tal:	\$2,893.98
				Totals by Year: 202	21	(\$6.10)
				202	20	\$708.20
				201	19	\$620.43
				201	18	\$548.56
				201	17	\$487.80
				201	16	\$268.12
				201	15	\$216.89
				201	14	\$2.52
				201	13	\$6.69
				201	12	\$0.03
				201	11	\$8.67
				201	10	\$8.48
				200		\$7.48
				200		\$8.39
				200		\$0.15
					-	¥*****

1998

1997

\$0.20

\$7.47



### Fund Revenue Distribution For Period

District Fu	nd Account	Description	Year	Period Revenue
CITY OF WE	STFIR			
50-	-5065 CITY OF WESTFIR			
	50-5065-27101	Revenue	2020	\$51.47
			2019	\$44.17
			2018	\$35.82
			2017	\$29.68
			2016	\$15.95
			2015	\$12.12
			2014	\$0.14
			2013	\$0.35
			2011	\$0.39
			2010 2009	\$0.37 \$0.33
			2009	\$0.38
			2004	\$0.01
			1998	\$0.03
			1997	\$0.34
	50-5065-27102	Interest Revenue	2020	\$4.35
			2019	\$5.36
			2018	\$7.73
			2017	\$9.10
			2016	\$6.88
			2015	\$6.52
			2014	\$0.07
			2013	\$0.20
			2011	\$0.28
			2010	\$0.29
			2009 2008	\$0.29
			2008	\$0.35 \$0.01
			1998	\$0.00
			1997	\$0.58
	50-5065-27103	Refund Interest Revenue	2021	(\$0.48)
			Fund Total:	\$233.08
			District Total:	\$233.08
			Totals by Year: 2021	(\$0.48)
			2020	\$55.82
			2019	\$49.53
			2018	\$43.55
			2017	\$38.78
			2016	\$22.83
			2015	\$18.64
			2014	\$0.21
			2013	\$0.55
			2011	\$0.67
			2010	\$0.66
			2009	\$0.62
			2008	\$0.73
			2004	\$0.02
			1998	\$0.03
			1997	\$0.92



### Fund Revenue Distribution For Period

District	Fund	Account	Description	Year	Period Revenue
DO NOT	USE - S	EE CIFLO			_
	50-5042	CITY OF FLORENCE - LOCAL OPTIO	N		
		50-5042-27101	Revenue	1998	\$0.04
		50-5042-27102	Interest Revenue	1998	\$0.00
				Fund Total:	\$0.04
				District Total:	\$0.04
				Totals by Year: 1998	\$0.04



#### Fund Revenue Distribution For Period

District Fund Account	Description	Year	Period Revenue
EUG TAX 13			
50-5036 EUG TAX 13			
50-5036-27101	Revenue	1997	\$0.11
50-5036-27102	Interest Revenue	1997	\$0.20
		Fund Total:	\$0.31
		District Total:	\$0.31
		Totals by Year: 1997	\$0.31



#### Fund Revenue Distribution For Period

District Fund	Account	Description	Year	Period Revenue
EUG93-06TD				
50-5039	EUG93-06TD			
	50-5039-27101	Revenue	1997	\$0.07
	50-5039-27102	Interest Revenue	1997	\$0.12
			Fund Total:	\$0.19
			District Total:	\$0.19
			Totals by Year: 1997	\$0.19



#### Fund Revenue Distribution For Period

District Fund	Account	Description	Year	Period Revenue
EUG97-05TD				
50-504	1 EUG97-05TD			
	50-5041-27101	Revenue	1997	\$0.04
	50-5041-27102	Interest Revenue	1997	\$0.06
			Fund Total:	\$0.10
			District Total:	\$0.10
			Totals by Year: 1997	\$0.10



#### Fund Revenue Distribution For Period

District Fund	Account	Description	Year	Period Revenue
EUGENE 10				
50-50	37 EUGENE 10 - GENERAL FUND			
	50-5037-27101	Revenue	1997	\$0.05
	50-5037-27102	Interest Revenue	1997	\$0.09
			Fund Total:	\$0.14
			District Total:	\$0.14
			Totals by Year: 1997	\$0.14



#### Fund Revenue Distribution For Period

District Fund	Account	Description	Year	Period Revenue
EUGENE TD93-0	6			
50-503	B EUGENE TD93-06			
	50-5038-27101	Revenue	1997	\$0.29
	50-5038-27102	Interest Revenue	1997	\$0.49
			Fund Total:	\$0.78
			District Total:	\$0.78
			Totals by Year: 1997	\$0.78



#### Fund Revenue Distribution For Period

District	Fund	Account	Description	Ye	ear	Period Revenue
BAILEY	SPENCE	R RURAL FIRE PROTECTION DIS				
	60-6004	4 BAILEY SPENCER RFPD				
		60-6004-27101	Revenue		020	\$55.89
					019	\$47.96
					018	\$39.31
					017	\$31.80
					016	\$16.13
					015	\$11.94
					014	\$0.15
					013	\$0.38
					011	\$0.41
					010	\$0.38
					009	\$0.34
					800	\$0.38
					004	\$0.01
					998	\$0.03
					997	\$0.36
		60-6004-27102	Interest Revenue		020	\$4.71
					019	\$5.83
					018	\$8.47
					017	\$9.75
					016	\$6.96
					015	\$6.44
					014	\$0.08
					013	\$0.21
					011	\$0.29
					010	\$0.30
					009	\$0.29
					800	\$0.36
					004	\$0.01
					998	\$0.00
			5.4.11		997	\$0.62
		60-6004-27103	Refund Interest Revenue	20	021	(\$0.52)
				Fund To	otal:	\$249.27
				District To	otal:	\$249.27
				Totals by Year: 20	021	(\$0.52)
				20	020	\$60.60
					019	\$53.79
					018	\$47.78
					017	\$41.55
					016	\$23.09
					015	\$18.38
					014	\$0.23
					013	\$0.59
					)13 )11	\$0.70
					010	\$0.68
					009	\$0.63
					800	\$0.74
					004	\$0.02
					998	\$0.03
				19	997	\$0.98



# LANE COUNTY

### Fund Revenue Distribution For Period

District Fund	Account	Description	Year	Period Revenue
COBURG RURA	L FIRE PROTECTION DISTRICT			
60-600	8 COBURG RFPD			
	60-6008-27101	Revenue	2020	\$270.88
			2019	\$226.64
			2018	\$177.61
			2017	\$120.51
			2016	\$61.37
			2015	\$45.86
			2014	\$0.53
			2013	\$1.30
			2012	\$0.01
			2011	\$1.56
			2010	\$1.52
			2009	\$1.36
			2008	\$1.58
			2004	\$0.03
			1998	\$0.09
			1997	\$1.28
	60 6009 27102	Interest Revenue		
	60-6008-27102	interest Revenue	2020	\$22.91
			2019	\$27.61
			2018	\$38.42
			2017	\$36.91
			2016	\$26.50
			2015	\$24.68
			2014	\$0.26
			2013	\$0.73
			2011	\$1.10
			2010	\$1.19
			2009	\$1.17
			2008	\$1.47
			2004	\$0.04
			1998	\$0.00
			1997	\$2.22
	60-6008-27103	Refund Interest Revenue	2021	(\$2.53)
			Fund Total:	\$1,094.81
62-600	8 COBURG RFPD - BOND 62-6008-27101	Revenue	2017	\$15.38
	02-0000-27 10 1	Revenue	2016	\$6.98
			2015	\$5.35
			2013	\$0.07
			2013	\$0.22
			2011	\$0.30
			2010	\$0.30
			2009	\$0.29
			2008	\$0.33
			2004	\$0.01
			1998	\$0.01
			1997	\$0.11
	62-6008-27102	Interest Revenue	2017	\$4.69
			2016	\$3.04
			2015	\$2.88



# LANE COUNTY

#### Fund Revenue Distribution For Period

From 09-01-2021 To 09-30-2021

ONESCH						
District	Fund	Account	Description	,	Year	Period Revenue
		62-6008-27102	Interest Revenue	2	2011	\$0.21
				:	2010	\$0.24
				:	2009	\$0.25
				:	2008	\$0.31
				2	2004	\$0.01
					1997	\$0.19
				Fund <sup>-</sup>	Total:	\$41.34
				District <sup>-</sup>	Total:	\$1,136.15
				Totals by Year:	2021	(\$2.53)
					2020	\$293.79
					2019	\$254.25
					2018	\$216.03
					2017	\$177.49
					2016	\$97.89
					2015	\$78.77
					2014	\$0.90
					2013	\$2.38
					2012	\$0.01
					2011	\$3.17
					2010	\$3.25
					2009	\$3.07
					2008	\$3.69
					2004	\$0.09
					1998	\$0.10
				1		

1997

\$3.80



# LANE COUNTY

#### Fund Revenue Distribution For Period

District Fun	d Account	Description	Year	Period Revenue
CRESWELL F	RURAL FIRE PROTECTION DISTI	RICT		
60-6	012 CRESWELL RFPD			
	60-6012-27101	Revenue	1998	\$0.10
			1997	\$1.41
	60-6012-27102	Interest Revenue	1998	\$0.00
			1997	\$2.44
			Fund Total:	\$3.95
			District Total:	\$3.95
			Totals by Year: 1998	\$0.10
			1997	\$3.85



#### Fund Revenue Distribution For Period

District Fund Account	Description	Year	Period Revenue
DEXTER RURAL FIRE PROTECTION DISTRICT			
60-6020 DEXTER RFPD			
60-6020-27101	Revenue	2020	\$143.62
		2019	\$120.87
		2018	\$98.29
		2017	\$81.72
		2016	\$41.57
		2015	\$31.29
		2014	\$0.37
		2013	\$0.96
		2011	\$1.35
		2010	\$1.28
		2009	\$1.16
		2008	\$1.31
		2004	\$0.02
		1998	\$0.05
		1997	\$0.76
60-6020-27102	Interest Revenue	2020	\$12.11
		2019	\$14.67
		2018	\$21.27
		2017	\$25.02
		2016	\$17.95
		2015	\$16.88
		2014	\$0.18
		2013	\$0.53
		2011	\$0.96
		2010	\$1.00
		2009	\$0.99
		2008	\$1.22
		2004	\$0.02
		1998	\$0.00
	5.4.44	1997	\$1.31
60-6020-27103	Refund Interest Revenue	2021	(\$1.34)
		Fund Total:	\$637.39
		District Total:	\$637.39
		Totals by Year: 2021	(\$1.34)
		2020	\$155.73
		2019	\$135.54
		2018	\$119.56
		2017	\$106.74
		2016	\$59.52
		2015	\$48.17
		2013	\$0.55
		2014	\$1.49
		2013	\$2.31
		2010	\$2.28
		2009	\$2.15
		2008	\$2.53
		2004	\$0.04
		1998	\$0.05
		1997	\$2.07



### Fund Revenue Distribution For Period

District Fund	Account	Description	Year	Period Revenue			
DO NOT USE - S	DO NOT USE - SEE FDLAKRFPD						
60-6086	LAKE CREEK RFPD - GAP BOND						
	60-6086-27101	Revenue	1998	\$0.01			
			Fund Total:	\$0.01			
			District Total:	\$0.01			
			Totals by Year: 1998	\$0.01			



#### Fund Revenue Distribution For Period

District Fund	Account	Description	Year	Period Revenue
DO NOT USE - S	EE FDLOWRFPD			
60-608	7 LOWELL RFPD - GAP BOND			
	60-6087-27101	Revenue	1998	\$0.01
	60-6087-27102	Interest Revenue	1998	\$0.00
			Fund Total:	\$0.01
			District Total:	\$0.01
			Totals by Year: 1998	\$0.01



### Fund Revenue Distribution For Period

District Fur	nd Account	Description	Year	Period Revenue
EUGENE RU	RAL FIRE PROTECTION DISTRICT 1			
60-	6028 EUGENE RFPD 1			
	60-6028-27101	Revenue	2020	\$155.38
			2019	\$131.35
			2018	\$107.63
			2017	\$87.09
			2016	\$44.69
			2015	\$33.50
			2014	\$0.38
			2013	\$0.93
			2011	\$0.81
			2010	\$0.76
			2009	\$0.78
			2008	\$0.86
			2004	\$0.01
			1998	\$0.06
			1997	\$0.95
	60-6028-27102	Interest Revenue	2020	\$13.12
			2019	\$15.95
			2018	\$23.25
			2017	\$26.70
			2016	\$19.29
			2015	\$18.03
			2014	\$0.20
			2013	\$0.52
			2011	\$0.57
			2010	\$0.60
			2009	\$0.66
			2008	\$0.87
			2004	\$0.02
			1998 1997	\$0.00 \$1.64
	60-6028-27103	Refund Interest Revenue	2021	(\$1.45)
	00-0028-27 103	Refulla litterest Revenue	<del>-</del>	<del></del>
			Fund Total:	\$685.15
			District Total:	\$685.15
			Totals by Year: 2021	(\$1.45)
			2020	\$168.50
			2019	\$147.30
			2018	\$130.88
			2017	\$113.79
			2016	\$63.98
			2015	\$51.53
			2014	\$0.58
			2013	\$1.45
			2011	\$1.38
			2010	\$1.36
			2009	\$1.44
			2009	\$1.73
			2004	\$0.03
			1998	\$0.06
			1997	\$2.59



### Fund Revenue Distribution For Period

District Fund	Account	Description	Year	Period Revenue
GOSHEN RUR	AL FIRE PROTECTION DISTRICT			
60-60	32 GOSHEN RFPD			
	60-6032-27101	Revenue	2020	\$214.52
			2019	\$229.59
			2018	\$187.50
			2017	\$153.95
			2016	\$79.91
			2015	\$59.72
			2014	\$0.72
			2013	\$1.86
			2012	\$0.01
			2011	\$1.56
			2010	\$1.49
			2009	\$1.36
			2008	\$1.53
			2004	\$0.03
			1998	\$0.09
			1997	\$1.31
	60-6032-27102	Interest Revenue	2020	\$18.16
			2019	\$27.97
			2018	\$40.54
			2017	\$47.20
			2016	\$34.51
			2015	\$32.18
			2014	\$0.36
			2013	\$1.04
			2012	\$0.01
			2011	\$1.10
			2010	\$1.16
			2009	\$1.16
			2008	\$1.42
			2004	\$0.04
			1998	\$0.00
			1997	\$2.27
	60-6032-27103	Refund Interest Revenue	2021	(\$2.00)
			Fund Total:	\$1,142.27



#### Fund Revenue Distribution For Period

From 09-01-2021 To 09-30-2021

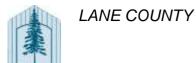
District	Fund	Account	Description	Year	Period Revenue
				District Total	l: \$1,142.27
				Totals by Year: 2021	(\$2.00)
				2020	\$232.68
				2019	\$257.56
				2018	\$228.04
				2017	\$201.15
				2016	\$114.42
				2015	\$91.90
				2014	\$1.08
				2013	\$2.90
				2012	
				2011	
				2010	
				2009	
				2008	
				2004	
					*

1998

1997

\$0.09

\$3.58



### Fund Revenue Distribution For Period

District	Fund	Account	Description		Year	Period Revenue
HAZELD	ELL RUF	RAL FIRE PROTECTION DISTRICT				
	60-6034	HAZELDELL RFPD				
		60-6034-27101	Revenue		2020	\$63.84
					2019	\$53.79
					2018	\$44.02
					2017	\$36.19
				:	2016	\$18.52
					2015	\$13.83
					2014	\$0.11
					2013	\$0.43
					2011	\$0.49
					2010	\$0.46
					2009	\$0.41
					2008	\$0.46
					2004	\$0.01
		60-6034-27102	Interest Revenue		2020	\$5.41
					2019	\$6.53
					2018	\$9.51
					2017	\$11.10
					2016	\$7.99
					2015	\$7.45
					2014	\$0.05
					2013	\$0.24
					2011	\$0.34
					2010	\$0.36
					2009	\$0.35
					2008	\$0.43
					2004	\$0.01
		60-6034-27103	Refund Interest Revenue	:	2021	(\$0.60)
				Fund	Total:	\$281.73
				District 1	Total:	\$281.73
				Totals by Year:	2021	(\$0.60)
					2020	\$69.25
					2019	\$60.32
					2018	\$53.53
					2017	\$47.29
					2016	\$26.51
					2015	\$21.28
					2014	\$0.16
					2013	\$0.67
					2011	\$0.83
					2010	\$0.82
					2009	\$0.76
					2009	\$0.78
					2004	\$0.02



### Fund Revenue Distribution For Period

District	Fund	Account	Description	Year	Period Revenue
JUNCTI	ON CITY	RURAL FIRE PROTECTION DIST			
	60-603	6 JUNCTION CITY RFPD			
		60-6036-27101	Revenue	2020	\$539.69
				2019	\$461.50
				2018	\$368.34
				2017	\$296.66
				2016	\$150.99
				2015	\$114.49
				2014	\$1.70
				2013	\$4.37
				2012	\$0.02
				2011	\$3.42
				2010	\$3.23
				2009	\$3.01
				2008	\$3.35
				2004	\$0.04
				1998	\$0.08
				1997	\$1.15
		60-6036-27102	Interest Revenue	2020	\$45.59
				2019	\$56.22
				2018	\$79.66
				2017	\$90.86
				2016	\$65.23
				2015	\$61.66
				2014	\$0.84
				2013	\$2.47
				2012	\$0.01
				2011	\$2.43
				2010	\$2.52
				2009	\$2.57
				2008	\$3.22
				2004	\$0.06
				1998	\$0.00
				1997	\$2.00
		60-6036-27103	Refund Interest Revenue	2021	(\$5.04)
				Fund Total:	\$2,362.34



#### Fund Revenue Distribution For Period

From 09-01-2021 To 09-30-2021

District	Fund	Account	Description		Year	Period Revenue
				District	Total:	\$2,362.34
				Totals by Year:	2021	(\$5.04)
					2020	\$585.28
					2019	\$517.72
					2018	\$448.00
					2017	\$387.52
					2016	\$216.22
					2015	\$176.15
					2014	\$2.54
					2013	\$6.84
					2012	\$0.03
					2011	\$5.85
					2010	\$5.75
					2009	\$5.58
					2008	\$6.57
					2004	\$0.10

1998

1997

\$0.08

\$3.15



#### Fund Revenue Distribution For Period

District	Fund	Account	Description	,	Year	Period Revenue
LAKE CR		JRAL FIRE PROTECTION DIST				
	60-6039	D LAKE CREEK RFPD				
		60-6039-27101	Revenue		2020	\$47.28
					2019	\$40.33
					2018	\$32.70
					2017	\$27.53
					2016	\$14.40
					2015	\$10.99
					2014	\$0.13
					2013	\$0.32
					2011	\$0.35
					2010	\$0.35
					2009	\$0.31
					2008	\$0.35
					2004	\$0.01
					1998	\$0.01
					1997	\$0.35
		60-6039-27102	Interest Revenue		2020	\$4.00
					2019	\$4.92
					2018	\$7.07
					2017	\$8.43
					2016	\$6.22
					2015	\$5.92
					2014	\$0.06
					2013	\$0.18
					2011	\$0.25
					2010	\$0.27
					2009	\$0.27
					2008	\$0.33
					2004	\$0.01
					1998	\$0.00
		60-6039-27103	Refund Interest Revenue		1997 2021	\$0.61 (\$0.44)
		00 0030 27 100	reduite interest revenue	Fund <sup>·</sup>	_	\$213.51
				District '	Total:	\$213.51
				Totals by Year:	2021	(\$0.44)
					2020	\$51.28
					2019	\$45.25
					2018	\$39.77
					2017	\$35.96
					2016	\$20.62
					2015	\$16.91
					2014	\$0.19
					2013	\$0.50
					2011	\$0.60
					2010	\$0.62
					2009	\$0.58
					2009	\$0.68
					2004	\$0.02
					1998	\$0.01
					1997	\$0.96



# LANE COUNTY

#### Fund Revenue Distribution For Period

District Fu	nd Account	Description	Year	Period Revenue
LANE FIRE A	AUTHORITY			
60-	6030 LANE COUNTY FIRE DISTRICT #1			
	60-6030-27101	Revenue	2016	\$309.86
			2015	\$232.01
			2014	\$2.82
			2013	\$7.15
			2012	\$0.03
			2011	\$7.93
			2010	\$7.52
			2009	\$6.75
			2008	\$7.56
			2004	\$0.14
			1998	\$0.46
			1997	\$6.41
	60-6030-27102	Interest Revenue	2016	\$133.75
			2015	\$125.02
			2014	\$1.38
			2013	\$4.02
			2012	\$0.02
			2011	\$5.63
			2010	\$5.88
			2009	\$5.77
			2008	\$7.00
			2004	\$0.18
			1998	\$0.00
			1997	\$11.08
			Fund Total:	\$888.37
60-	6040 LANE FIRE AUTHORITY			
	60-6040-27101	Revenue	2020	\$1,860.67
			2019	\$1,587.71
			2018	\$1,299.54
			2017	\$1,066.31
			2016	\$229.44
			2015	\$170.38
			2014	\$1.92
			2013	\$4.96
			2012	\$0.02
			2011	\$5.34
			2010	\$5.21
			2009	\$4.79
			2008	\$5.20
			2004	\$0.10
			1998	\$0.34
			1997	\$4.93
	60-6040-27102	Interest Revenue	2020	\$157.16
			2019	\$193.31
			2018	\$280.96
			2017	\$326.69
			2016	\$99.06
			2015	\$91.81
			2014	\$0.94
			2013	\$2.79
			2012	\$0.01



# LANE COUNTY

### Fund Revenue Distribution For Period

District Fun	d Account	Description	Year	Period Revenue
	60-6040-27102	Interest Revenue	2011	\$3.80
	00 0040 27 102	interest Nevende	2010	\$4.07
			2009	\$4.10
			2008	\$4.86
			2004	\$0.13
			1998	\$0.00
			1997	\$8.52
	60-6040-27103	Refund Interest Revenue	2021	(\$17.38)
			Fund Total:	\$7,407.69
			District Total:	\$8,296.06
			Totals by Year: 2021	(\$17.38)
			2020	\$2,017.83
			2019	\$1,781.02
			2018	\$1,580.50
			2017	\$1,393.00
			2016	\$772.11
			2015	\$619.22
			2014	\$7.06
			2013	\$18.92
			2012	\$0.08
			2011	\$22.70
			2010	\$22.68
			2009	\$21.41
			2008	\$24.62
			2004	\$0.55
			1998	\$0.80
			1997	\$30.94



#### Fund Revenue Distribution For Period

District Fun	d Account	Description	Year	Period Revenue
LORANE RUR	RAL FIRE PROTECTION DISTRICT			
60-6	042 LORANE RFPD			
	60-6042-27101	Revenue	2020	\$42.36
			2019	\$36.07
			2018	\$30.03
			2017	\$24.61
			2016	\$14.32
			2015	\$10.88
			2014	\$0.14
			2013	\$0.34
			2011	\$0.42
			2010	\$0.39
			2009	\$0.35
			2008	\$0.55
			2004	\$0.01
			1998	\$0.03
		_	1997	\$0.45
	60-6042-27102	Interest Revenue	2020	\$3.56
			2019	\$4.37
			2018	\$6.46
			2017	\$7.54
			2016	\$6.18
			2015	\$5.86
			2014	\$0.06
			2013	\$0.19
			2011	\$0.30
			2010	\$0.31
			2009	\$0.30
			2008	\$0.51
			2004	\$0.01
			1998	\$0.00
	00 00 10 07100	5 ( 11 ( ) 5	1997	\$0.78
	60-6042-27103	Refund Interest Revenue	2021	(\$0.40)
			Fund Total:	\$196.98
			District Total:	\$196.98
			Totals by Year: 2021	(\$0.40)
			2020	\$45.92
			2019	\$40.44
			2018	\$36.49
			2017	\$32.15
			2016	\$20.50
			2015	\$16.74
			2013	\$0.20
			2013	\$0.53
			2013	\$0.53
			2010	\$0.70
			2009	\$0.65
			2008	\$1.06
			2004	\$0.02
			1998	\$0.03
			1997	\$1.23



### Fund Revenue Distribution For Period

District	Fund	Account	Description	Year	Period Revenue
LOWEL	L RURAL	FIRE PROTECTION DISTRICT			
	60-604	4 LOWELL RFPD			
		60-6044-27101	Revenue	2020	\$195.58
				2019	\$166.00
				2018	\$134.41
				2017	\$109.94
				2016	\$55.83
				2015	\$41.47
				2014	\$0.49
				2013	\$1.27
				2012	\$0.01
				2011	\$1.47
				2010	\$1.51
				2009	\$1.40
				2008	\$1.58
				2004	\$0.03
				1998	\$0.06
				1997	\$1.15
		60-6044-27102	Interest Revenue	2020	\$16.54
				2019	\$20.22
				2018	\$29.04
				2017	\$33.68
				2016	\$24.09
				2015	\$22.30
				2014	\$0.25
				2013	\$0.71
				2011	\$1.04
				2010	\$1.18
				2009	\$1.19
				2008	\$1.48
				2004	\$0.04
				1998	\$0.00
				1997	\$1.99
		60-6044-27103	Refund Interest Revenue	2021	(\$1.83)
				Fund Total:	\$864.12



# LANE COUNTY

#### Fund Revenue Distribution For Period

From 09-01-2021 To 09-30-2021

District	Fund	Account	Description	Year	Period Revenue
				District Total:	\$864.12
				Totals by Year: 2021	(\$1.83)
				2020	\$212.12
				2019	\$186.22
				2018	\$163.45
				2017	\$143.62
				2016	\$79.92
				2015	\$63.77
				2014	\$0.74
				2013	\$1.98
				2012	\$0.01
				2011	\$2.51
				2010	\$2.69
				2009	\$2.59
				2008	\$3.06
				2004	\$0.07
					*

1998

1997

\$0.06

\$3.14



### Fund Revenue Distribution For Period

District	Fund	Account	Description		Year	Period Revenue
MAPLET	TON FIRE	DEPARTMENT				
	60-6060	MAPLETON FIRE DISTRICT				
		60-6060-27101	Revenue		2020	\$35.47
					2019	\$30.53
					2018	\$25.42
					2017	\$30.91
					2016	\$16.16
					2015	\$11.94
					2014	\$0.14
					2013	\$0.37
					2011	\$0.42
					2010	\$0.41
					2009	\$0.37
					2008	\$0.42
					2004	\$0.01
					1998	\$0.02 \$0.29
		60-6060-27102	Interest Revenue		1997 2020	\$0.29 \$2.98
		00-0000-27 102	interest Neveride		2019	\$3.74
					2019	\$5.74 \$5.51
					2017	\$9.47
					2016	\$6.97
					2015	\$6.44
					2014	\$0.07
					2013	\$0.21
					2011	\$0.30
					2010	\$0.32
					2009	\$0.31
					2008	\$0.39
					2004	\$0.01
					1998	\$0.00
					1997	\$0.51
		60-6060-27103	Refund Interest Revenue		2021	(\$0.33)
				Fund	l Total:	\$189.78
				District	Total:	\$189.78
				Totals by Year:	2021	(\$0.33)
					2020	\$38.45
					2019	\$34.27
					2018	\$30.93
					2017	\$40.38
					2016	\$23.13
					2015	\$18.38
					2014	\$0.21
					2013	\$0.58
					2011	\$0.72
					2010	\$0.73
					2009	\$0.68
					2008	\$0.81
					2004	\$0.02
					1998	\$0.02
					1997	\$0.80
					1551	φυ.ου



#### Fund Revenue Distribution For Period

District	Fund	Account	Description	Year	Period Revenue
MCKEN	ZIE RUR	AL FIRE PROTECTION DISTRICT			
	60-6072	MCKENZIE RFPD			
		60-6072-27101	Revenue	2020	\$631.45
				2019	\$499.37
				2018	\$409.44
				2017	\$334.89
				2016	\$172.37
				2015	\$129.07
				2014	\$1.57
				2013	\$4.02
				2012	\$0.02
				2011	\$4.48
				2010	\$4.21
				2009	\$4.20
				2008	\$4.73
				2004	\$0.09
				1998	\$0.22
				1997	\$3.03
		60-6072-27102	Interest Revenue	2020	\$53.33
				2019	\$60.84
				2018	\$88.52
				2017	\$102.61
				2016	\$74.43
				2015	\$69.56
				2014	\$0.76
				2013	\$2.27
				2012	\$0.01
				2011	\$3.18
				2010	\$3.28
				2009	\$3.59
				2008	\$4.41
				2004	\$0.12
				1998	\$0.00
				1997	\$5.24
		60-6072-27103	Refund Interest Revenue	2021	(\$5.90)
				Fund Total:	\$2,669.41
	62-6072	MCKENZIE RFPD - BOND			
		62-6072-27101	Revenue	1997	\$0.13
		62-6072-27102	Interest Revenue	1997	\$0.23
				Fund Total:	\$0.36



#### Fund Revenue Distribution For Period

From 09-01-2021 To 09-30-2021

District Fund Description Year **Period Revenue** Account **District Total:** \$2,669.77 Totals by Year: 2021 (\$5.90)2020 \$684.78 2019 \$560.21 2018 \$497.96 2017 \$437.50 2016 \$246.80 2015 \$198.63 2014 \$2.33 2013 \$6.29 2012 \$0.03 2011 \$7.66 2010 \$7.49 2009 \$7.79 2008 \$9.14 2004 \$0.21

1998

1997

\$0.22

\$8.63



### Fund Revenue Distribution For Period

District	Fund	Account	Description	Year	Period Revenue
MOHAW	/K VALLI	EY RURAL FIRE PROTECTION DIST			
	60-604	5 MOHAWK VALLEY RFPD			
		60-6045-27101	Revenue	2020	\$317.18
				2019	\$270.52
				2018	\$219.40
				2017	\$147.47
				2016	\$75.11
				2015	\$55.93
				2014	\$0.68
				2013	\$1.70
				2012	\$0.01
				2011	\$1.88
				2010	\$1.77
				2009	\$1.58
				2008	\$2.24
				2004	\$0.05
				1998	\$0.11
				1997	\$1.59
		60-6045-27102	Interest Revenue	2020	\$26.78
				2019	\$32.95
				2018	\$47.43
				2017	\$45.19
				2016	\$32.40
				2015	\$30.13
				2014	\$0.33
				2013	\$0.95
				2011	\$1.34
				2010	\$1.39
				2009	\$1.35
				2008	\$2.09
				2004	\$0.06
				1998	\$0.00
				1997	\$2.75
		60-6045-27103	Refund Interest Revenue	2021	(\$2.96)
				Fund Total:	\$1,319.40



#### Fund Revenue Distribution For Period

From 09-01-2021 To 09-30-2021

District	Fund	Account	Description	Year	Period Revenue
			District	Total:	\$1,319.40
			Totals by Year:	2021	(\$2.96)
				2020	\$343.96
				2019	\$303.47
				2018	\$266.83
				2017	\$192.66
				2016	\$107.51
				2015	\$86.06
				2014	\$1.01
				2013	\$2.65
				2012	\$0.01
				2011	\$3.22
				2010	\$3.16
				2009	\$2.93
				2008	\$4.33
				2004	\$0.11

1998

1997

\$0.11

\$4.34



### Fund Revenue Distribution For Period

District	Fund	Account	Description		Year	Period Revenue
MONRO		FIRE PROTECTION DISTRICT 5J				
	60-6046	MONROE RFPD				
		60-6046-27101	Revenue		2020	\$11.34
					2019	\$10.17
					2018	\$8.67
					2017	\$7.17
					2016	\$3.75
					2015	\$2.82
					2014	\$0.03
					2013	\$0.08
					2011	\$0.09
					2010	\$0.09
					2009	\$0.08
					2008	\$0.09
					1998	\$0.01
		00 0040 07400	Interest Devenue		1997	\$0.12
		60-6046-27102	Interest Revenue		2020	\$0.97
					2019 2018	\$1.23 \$1.91
					2017	\$2.18
					2017	\$2.18 \$1.62
					2015	\$1.53
					2013	\$0.01
					2013	\$0.05
					2011	\$0.06
					2010	\$0.07
					2009	\$0.07
					2008	\$0.09
					1997	\$0.20
		60-6046-27103	Refund Interest Revenue		2021	(\$0.11)
				Fund	l Total:	\$54.39
				Distric	t Total:	\$54.39
				Totals by Year:	2021	(\$0.11)
					2020	\$12.31
					2019	\$11.40
					2018	\$10.58
					2017	\$9.35
					2016	\$5.37
					2015	\$4.35
					2014	\$0.04
					2013	\$0.13
					2011	\$0.15
					2010	\$0.16
					2009	\$0.15
					2009	\$0.18
						\$0.18
					1998	
					1997	\$0.32



# LANE COUNTY

### Fund Revenue Distribution For Period

District Fund	Account	Description	Year	Period Revenue
OREGON DEP	T. OF FORESTRY			
55-00	00 OREGON DEPT. OF FORESTRY			
	55-0000-27101	Revenue	2020	\$111.97
			2019	\$93.25
			2018	\$79.74
			2017	\$51.91
			2016	\$26.95
			2015	\$20.27
			2014	\$0.25
			2013	\$0.73
			2011	\$0.77
			2010	\$0.70
			2009	\$0.68
			2008	\$0.86
			2004	\$0.01
			1998	\$0.34
			1997	\$5.02
	55-0000-27102	Interest Revenue	2020	\$9.48
			2019	\$11.34
			2018	\$17.24
			2017	\$15.90
			2016	\$11.66
			2015	\$10.93
			2014	\$0.13
			2013	\$0.41
			2011	\$0.55
			2010	\$0.54
			2009	\$0.58
			2008	\$0.77
			2004	\$0.02
			1998	\$0.00
			1997	\$8.67
	55-0000-27103	Refund Interest Revenue	2021	(\$1.05)
			Fund Total:	\$480.62
55-00				
	55-0001-27101	Revenue	2020	\$130.29
			2019	\$114.23
			2018	\$96.49
			2017	\$53.63
			2016	\$28.38
			2015	\$21.90
			2014	\$0.28
			2013	\$0.73
			2011	\$0.84
			2010	\$0.81
			2009	\$0.74
			2008	\$1.29
			2004	\$0.02
	55-0001-27102	Interest Revenue	2020	\$11.03
			2019	\$13.89
			2018	\$20.87



# LANE COUNTY

#### Fund Revenue Distribution For Period

From 09-01-2021 To 09-30-2021

District	Fund	Account	Description	Year	Period Revenue
		55-0001-27102	Interest Revenue	2015	\$11.80
				2014	\$0.14
				2013	\$0.41
				2011	\$0.59
				2010	\$0.64
				2009	\$0.63
				2008	\$1.02
				2004	\$0.02
		55-0001-27103	Refund Interest Revenue	2021	(\$1.22)
				Fund Total:	\$538.10
	55-0002				
		55-0002-27101	Revenue	2020	\$183.73
				2019	\$158.86
				2018	\$116.58
				2017	\$107.42
				2016	\$54.43
				2015	\$40.44
				2014	\$0.51
				2013	\$1.32
				2012	\$0.01
				2011	\$1.41
				2010	\$1.30
				2009	\$1.27
				2008	\$1.57
				2004	\$0.03
		55-0002-27102	Interest Revenue	2020	\$15.53
				2019	\$19.31
				2018	\$25.17
				2017	\$32.92
				2016	\$23.49
				2015	\$21.78
				2014	\$0.25
				2013	\$0.74
				2011	\$1.01
				2010	\$1.03
				2009	\$1.08
				2008	\$1.41
				2004	\$0.04
		55-0002-27103	Refund Interest Revenue	2021	(\$1.72)
				Fund Total:	\$810.92
	55-0003				
		55-0003-27101	Revenue	2020	\$237.12
				2019	\$206.78
				2018	\$154.61
				2017	\$132.09
				2016	\$69.95
				2015	\$51.39
				2014	\$0.63
				2013	\$1.65
				2012	\$0.01
				2011	\$1.88
				2010	\$1.83
				2009	\$1.67

Page 2



#### Fund Revenue Distribution For Period

District	Fund	Account	Description		Year	Period Revenue
		55-0003-27101	Revenue		2008	\$2.87
					2004	\$0.03
		55-0003-27102	Interest Revenue		2020	\$20.01
					2019	\$25.18
					2018	\$33.39
					2017	\$40.45
					2016	\$30.21
					2015	\$27.66
					2014	\$0.31
					2013	\$0.92
					2011	\$1.33
					2010	\$1.43
					2009	\$1.43
					2008	\$2.27
					2004	\$0.04
		55-0003-27103	Refund Interest Revenue		2021	(\$2.22)
				Fund	l Total:	\$1,044.92
				District	t Total:	\$2,874.56
				Totals by Year:	2021	(\$6.21)
					2020	\$719.16
					2019	\$642.84
					2018	\$544.09
					2017	\$450.74
					2016	\$257.30
					2015	\$206.17
					2014	\$2.50
					2013	\$6.91
					2012	\$0.02
					2012	\$8.38
					2010	\$8.28
					2009	\$8.08
					2008	\$12.06
					2004	\$0.21
					1998	\$0.34
					1997	\$13.69



### Fund Revenue Distribution For Period

District	Fund	Account	Description		Year	Period Revenue
PLEASA		RURAL FIRE PROTECTION DIST				_
	60-6048					
		60-6048-27101	Revenue		2020	\$160.25
					2019	\$134.91
					2018	\$110.10
					2017	\$92.13
					2016	\$46.86
					2015	\$35.18
					2014	\$0.41
					2013	\$1.09
					2011	\$1.16 \$1.10
					2010 2009	\$1.10 \$0.97
					2009	\$0.97 \$1.10
					2004	\$0.02
					1998	\$0.08
					1997	\$1.05
		60-6048-27102	Interest Revenue		2020	\$13.51
		00 00 10 21 102	interest revenue		2019	\$16.39
					2018	\$23.79
					2017	\$28.20
					2016	\$20.21
					2015	\$18.96
					2014	\$0.21
					2013	\$0.61
					2011	\$0.83
					2010	\$0.85
					2009	\$0.83
					2008	\$1.02
					2004	\$0.03
					1998	\$0.00
					1997	\$1.82
		60-6048-27103	Refund Interest Revenue		2021	(\$1.50)
				Fund	l Total:	\$712.17
				District	t Total:	\$712.17
				Totals by Year:	2021	(\$1.50)
					2020	\$173.76
					2019	\$151.30
					2018	\$133.89
					2017	\$120.33
					2016	\$67.07
					2015	\$54.14
					2014	\$0.62
					2013	\$1.70
					2011	\$1.99
					2010	\$1.95
					2009	\$1.80
					2008	\$2.12
					2004	\$0.05
					1998	\$0.08
					1997	\$2.87
						Ψ2.01



#### Fund Revenue Distribution For Period

District Fund	Account	Description	Year	Period Revenue
SANTA CLARA	RURAL FIRE PROTECTION DIST			
60-605	2 SANTA CLARA RFPD			
	60-6052-27101	Revenue	2020	\$419.67
			2019	\$358.73
			2018	\$294.11
			2017	\$241.49
			2016	\$124.62
			2015	\$93.63
			2014	\$0.80
			2013	\$3.25
			2012	\$0.01
			2011	\$3.57
			2010	\$3.42
			2009	\$3.03
			2008	\$2.18
			2004	\$0.05
			1998	\$0.17
			1997	\$2.48
	60-6052-27102	Interest Revenue	2020	\$35.45
			2019	\$43.68
			2018	\$63.55
			2017	\$74.00
			2016	\$53.79
			2015	\$50.44
			2014	\$0.39
			2013	\$1.83
			2012	\$0.01
			2011	\$2.53
			2010	\$2.67
			2009	\$2.59
			2008	\$2.04
			2004	\$0.06
			1998	\$0.00
			1997	\$4.28
	60-6052-27103	Refund Interest Revenue	2021	(\$3.92)
			Fund Total:	\$1,884.60



#### Fund Revenue Distribution For Period

From 09-01-2021 To 09-30-2021

District	Fund	Account	Description	<u> </u>	Year	Period Revenue
				District 1	 Γotal:	\$1,884.60
				Totals by Year: 2	2021	(\$3.92)
				2	2020	\$455.12
				2	2019	\$402.41
				2	2018	\$357.66
				2	2017	\$315.49
				2	2016	\$178.41
				2	2015	\$144.07
				2	2014	\$1.19
				2	2013	\$5.08
				2	2012	\$0.02
				2	2011	\$6.10
				2	2010	\$6.09
				2	2009	\$5.62
					2008	\$4.22
					2004	\$0.11
				_	-	*****

1998

1997

\$0.17

\$6.76



#### Fund Revenue Distribution For Period

District Fund	Account	Description	Year	Period Revenue
SIUSLAW VALL	EY FIRE & RESCUE			
60-60	56 SIUSLAW VALLEY FIRE	& RESCUE		
	60-6056-27101	Revenue	2020	\$1,066.19
			2019	\$907.39
			2018	\$545.57
			2017	\$442.78
			2016	\$228.21
			2015	\$171.74
			2014	\$2.09
			2013	\$4.46
			2012	\$0.02
			2011	\$4.70
			2010	\$3.58
			2009	\$3.20
			2008	\$3.69
			2004	\$0.07
			1998	\$0.23
			1997	\$3.40
	60-6056-27102	Interest Revenue	2020	\$90.05
			2019	\$110.49
			2018	\$117.92
			2017	\$135.67
			2016	\$98.52
			2015	\$92.54
			2014	\$1.02
			2013	\$2.51
			2012	\$0.01
			2011	\$3.34
			2010	\$2.80
			2009	\$2.74
			2008	\$3.43
			2004	\$0.09
			1998	\$0.00
			1997	\$5.88
	60-6056-27103	Refund Interest Revenue	2021	(\$9.96)
			Fund Total:	\$4,044.37



#### Fund Revenue Distribution For Period

From 09-01-2021 To 09-30-2021

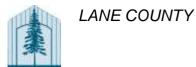
District	Fund	Account	Description		Year	Period Revenue
				District	Total:	\$4,044.37
				Totals by Year:	2021	(\$9.96)
					2020	\$1,156.24
					2019	\$1,017.88
					2018	\$663.49
					2017	\$578.45
					2016	\$326.73
					2015	\$264.28
					2014	\$3.11
					2013	\$6.97
					2012	\$0.03
					2011	\$8.04
					2010	\$6.38
					2009	\$5.94
					2008	\$7.12
					2004	\$0.16
				I		

1998

1997

\$0.23

\$9.28



#### Fund Revenue Distribution For Period

District	Fund	Account	Description		Year	Period Revenue
SOUTH		OUNTY FIRE & RESCI				
	60-6065	SOUTH LANE CO	UNTY FIRE & RESCUE			
		60-6065-27101	Revenue		2020	\$1,438.51
					2019	\$1,218.86
					2018	\$1,005.93
					2017	\$825.40
					2016	\$422.36
					2015	\$261.90
					2014	\$3.14
					2013	\$7.99
					2012	\$0.03
					2011	\$6.24
					2010	\$5.93
					2009	\$5.35
					2008	\$5.95
					2004	\$0.11
		60-6065-27102	Interest Revenue		2020	\$121.51
					2019	\$148.41
					2018	\$217.47
					2017	\$252.86
					2016	\$182.34
					2015	\$141.09
					2014	\$1.54
					2013	\$4.50
					2012	\$0.02
					2011	\$4.44
					2010	\$4.64
					2009	\$4.58
					2008	\$5.53
			5.4.44		2004	\$0.14
		60-6065-27103	Refund Interest Revenue		2021	(\$13.44)
				Fund	Total:	\$6,283.33
				District	Total:	\$6,283.33
				Totals by Year:	2021	(\$13.44)
					2020	\$1,560.02
					2019	\$1,367.27
					2018	\$1,223.40
					2017	\$1,078.26
					2016	\$604.70
					2015	\$402.99
					2014	\$4.68
					2013	\$12.49
					2012	\$0.05
					2012	\$10.68
					2010	\$10.57
					2009	\$9.93
					2008	\$11.48
					2004	\$0.25



Run: 10/5/2021 7:33:18 AM

# LANE COUNTY

#### Fund Revenue Distribution For Period

District	Fund	Account	Description	Year	Period Revenue
SOUTHE	RN LAN	E COUNTY FIRE PROTECTION DIS			
	60-6064	SOUTHERN LANE COUNTY FIRE	PROTECTION DISTRICT		
		60-6064-27101	Revenue	1998	\$0.14
				1997	\$1.95
		60-6064-27102	Interest Revenue	1998	\$0.00
				1997	\$3.37
				Fund Total:	\$5.46
				District Total:	\$5.46
				Totals by Year: 1998	\$0.14
				1997	\$5.32



### Fund Revenue Distribution For Period

District	Fund	Account	Description		Year	Period Revenue
SWISSH	IOME DE	ADWOOD RURAL FIRE PROTECTION				
	60-6068	S SWISSHOME DEADWOOD RFPD				
		60-6068-27101	Revenue		2020	\$30.33
					2019	\$25.92
					2018	\$16.55
					2017	\$13.69
					2016	\$7.04
					2015	\$5.31
					2014	\$0.06
					2013	\$0.17
					2011	\$0.19
					2010	\$0.18
					2009	\$0.16
					2008	\$0.19
					1998	\$0.01
		00 0000 07400			1997	\$0.19
		60-6068-27102	Interest Revenue		2020	\$2.57
					2019	\$3.16
					2018	\$3.59 \$4.10
					2017 2016	\$4.19 \$3.05
					2015	\$2.86
					2013	\$0.03
					2013	\$0.09
					2011	\$0.14
					2010	\$0.14
					2009	\$0.14
					2008	\$0.18
					1997	\$0.33
		60-6068-27103	Refund Interest Revenue		2021	(\$0.28)
				Fund	d Total:	\$120.18
				Distric	t Total:	\$120.18
				Totals by Year:	2021	(\$0.28)
					2020	\$32.90
					2019	\$29.08
					2018	\$20.14
					2017	\$17.88
					2016	\$10.09
					2015	\$8.17
					2014	\$0.09
					2013	\$0.26
					2011	\$0.33
					2010	\$0.32
					2009	\$0.30
					2009	\$0.37
					1998	\$0.01
						\$0.52
					1997	φυ.52



### Fund Revenue Distribution For Period

District Fun	nd Account	Description	Year	Period Revenue
UPPER MCK	ENZIE RURAL FIRE PROTECTION DIS			
60-6	6075 UPPER MCKENZIE RFPD			
	60-6075-27101	Revenue	2020	\$97.63
			2019	\$80.84
			2018	\$65.88
			2017	\$55.29
			2016	\$28.59
			2015	\$21.53
			2014	\$0.26
			2013	\$0.68
			2011	\$0.52
			2010	\$0.42
			2009	\$0.37
			2008	\$0.42
			2004	\$0.01
			1998	\$0.03
			1997	\$0.37
	60-6075-27102	Interest Revenue	2020	\$8.22
			2019	\$9.85
			2018	\$14.22
			2017	\$16.97
			2016	\$12.35
			2015	\$11.60
			2014	\$0.13
			2013	\$0.38
			2011	\$0.37
			2010	\$0.33
			2009	\$0.32
			2008	\$0.39
			2004	\$0.01
			1998	\$0.00
		54.44	1997	\$0.64
	60-6075-27103	Refund Interest Revenue	2021	(\$0.91)
			Fund Total:	\$427.71
			District Total:	\$427.71
			Totals by Year: 2021	(\$0.91)
			2020	\$105.85
			2019	\$90.69
			2018	\$80.10
			2017	\$72.26
			2016	\$40.94
			2015	\$33.13
			2014	\$0.39
			2013	\$1.06
			2011	\$0.89
			2010	\$0.75
			2009	\$0.75
			2008	\$0.81
			2004	\$0.02
			1998	\$0.03
			1997	\$1.01



### Fund Revenue Distribution For Period

District	Fund	Account	Description	Year	Period Revenue
WILLAK	ENZIE R	URAL FIRE PROTECTION DIST			
	60-608	0 WILLAKENZIE RFPD			
		60-6080-27101	Revenue	2020	\$229.10
				2019	\$195.61
				2018	\$160.16
				2017	\$131.22
				2016	\$67.53
			2015	\$51.04	
			2014	\$0.63	
			2013	\$1.69	
			2012	\$0.01	
				2011	\$1.87
				2010	\$1.80
				2009	\$1.63
				2008	\$1.81
				2004	\$0.04
				1998	\$0.14
				1997	\$2.02
		60-6080-27102	Interest Revenue	2020	\$19.34
				2019	\$23.83
				2018	\$34.62
				2017	\$40.19
				2016	\$29.17
				2015	\$27.50
				2014	\$0.31
				2013	\$0.94
				2011	\$1.33
				2010	\$1.41
				2009	\$1.40
				2008	\$1.69
				2004	\$0.05
				1998	\$0.00
				1997	\$3.50
		60-6080-27103	Refund Interest Revenue	2021	(\$2.14)
				Fund Total:	\$1,029.44



#### Fund Revenue Distribution For Period

From 09-01-2021 To 09-30-2021

District	Fund	Account	Description	Year	Period Revenue
			Dis	trict Total:	\$1,029.44
			Totals by Yea	ar: 2021	(\$2.14)
				2020	\$248.44
				2019	\$219.44
				2018	\$194.78
				2017	\$171.41
				2016	\$96.70
				2015	\$78.54
				2014	\$0.94
				2013	\$2.63
				2012	\$0.01
				2011	\$3.20
				2010	\$3.21
				2009	\$3.03
				2008	\$3.50
				2004	\$0.09

1998

1997

\$0.14

\$5.52



### Fund Revenue Distribution For Period

District	Fund	Account	Description		Year	Period Revenue
ZUMWA		AL FIRE PROTECTION DISTRICT				
	60-6084					
		60-6084-27101	Revenue		2020	\$125.19
					2019	\$107.20
					2018	\$89.95
					2017	\$73.17
					2016	\$38.73
					2015	\$27.85
					2014	\$0.32
					2013	\$0.85
					2011	\$0.91 \$0.86
					2010 2009	\$0.86 \$0.79
					2009	\$0.79 \$0.90
					2004	\$0.90
					1998	\$0.02
					1997	\$0.91
		60-6084-27102	Interest Revenue		2020	\$10.58
		00 0004 27 102	interest revenue		2019	\$13.06
					2018	\$19.44
					2017	\$22.42
					2016	\$16.73
					2015	\$14.99
					2014	\$0.16
					2013	\$0.47
					2011	\$0.65
					2010	\$0.68
					2009	\$0.68
					2008	\$0.84
					2004	\$0.02
					1998	\$0.00
					1997	\$1.57
		60-6084-27103	Refund Interest Revenue		2021	(\$1.17)
				Fund	l Total:	\$568.83
				Distric	t Total:	\$568.83
				Totals by Year:	2021	(\$1.17)
					2020	\$135.77
					2019	\$120.26
					2018	\$109.39
					2017	\$95.59
					2016	\$55.46
					2015	\$42.84
					2014	\$0.48
					2013	\$1.32
					2011	\$1.56
					2010	\$1.54
					2009	\$1.47
					2009	\$1.74
					2004	\$0.04
					1998	\$0.04 \$0.06
					1997	\$2.48



#### Fund Revenue Distribution For Period

District	Fund	Account	Description	Year	Period Revenue
FERN R	IDGE LIE	BRARY DISTRICT			
	69-692	FERN RIDGE LIBRARY DISTRICT			
		69-6925-27101	Revenue	2020	\$275.93
				2019	\$233.47
				2018	\$189.86
				2017	\$155.86
				2016	\$68.23
				2015	\$50.11
				2014	\$0.60
				2013	\$1.47
				2012	\$0.01
				2011	\$1.72
				2010	\$1.66
				2009	\$1.49
				2008	\$1.67
				2004	\$0.02
				1998	\$0.05
				1997	\$0.81
		69-6925-27102	Interest Revenue	2020	\$23.32
				2019	\$28.43
				2018	\$41.06
				2017	\$47.78
				2016	\$29.44
				2015	\$27.00
				2014	\$0.30
				2013	\$0.83
				2011	\$1.22
				2010	\$1.30
				2009	\$1.28
				2008	\$1.55
				2004	\$0.02
				1998	\$0.00
				1997	\$1.39
		69-6925-27103	Refund Interest Revenue	2021	(\$2.58)
				Fund Total:	\$1,185.30



#### Fund Revenue Distribution For Period

From 09-01-2021 To 09-30-2021

District	Fund	Account	Description	Year	Period Revenue
				District Total:	\$1,185.30
				Totals by Year: 2021	(\$2.58)
				2020	\$299.25
				2019	\$261.90
				2018	\$230.92
				2017	\$203.64
				2016	\$97.67
				2015	\$77.11
				2014	\$0.90
				2013	\$2.30
				2012	\$0.01
				2011	\$2.94
				2010	\$2.96
				2009	\$2.77
				2008	\$3.22
				2004	\$0.04

1998

1997

\$0.05

\$2.20



### Fund Revenue Distribution For Period

District	Fund	Account	Description		Year	Period Revenue
LANE LI	BRARY [	DISTRICT				
	69-6950	LANE LIBRARY DISTRICT				
		69-6950-27101	Revenue		2020	\$170.48
					2019	\$145.48
					2018	\$118.29
					2017	\$95.35
					2016	\$48.82
					2015	\$36.42
					2014	\$0.45
					2013	\$1.13
					2012	\$0.01
					2011	\$1.23
					2010	\$1.17
					2009	\$1.03
					2008	\$1.15
		69-6950-27102	Interest Revenue		2020	\$14.37
					2019	\$17.73
					2018	\$25.55
					2017	\$29.22
					2016	\$21.08
					2015	\$19.62
					2014	\$0.22
					2013	\$0.64
					2011	\$0.87
					2010	\$0.92
					2009	\$0.88
					2008	\$1.06
		69-6950-27103	Refund Interest Revenue		2021	(\$1.59)
				Fund	Total:	\$751.58
				District	Total:	\$751.58
				Totals by Year:	2021	(\$1.59)
					2020	\$184.85
					2019	\$163.21
					2018	\$143.84
					2017	\$124.57
					2016	\$69.90
					2015	\$56.04
					2014	\$0.67
					2013	\$1.77
					2013	\$0.01
					2011	\$2.10
					2010	\$2.09
					2009	\$1.91
					2008	\$2.21



#### Fund Revenue Distribution For Period

District	Fund	Account	Description	Year	Period Revenue
SIUSLA	W PUBL	IC LIBRARY DISTRICT			
	69-697	5 SIUSLAW PUBLIC LIBI	RARY DISTRICT		
		69-6975-27101	Revenue	2020	\$394.85
				2019	\$336.63
				2018	\$273.13
				2017	\$223.52
				2016	\$114.90
				2015	\$86.51
				2014	\$1.06
				2013	\$2.74
				2012	\$0.01
				2011	\$3.07
				2010	\$2.94
				2009	\$2.63
				2008	\$3.35
				2004	\$0.07
				1998	\$0.23
				1997	\$3.15
		69-6975-27102	Interest Revenue	2020	\$33.36
				2019	\$40.98
				2018	\$59.03
				2017	\$68.49
				2016	\$49.62
				2015	\$46.62
				2014	\$0.52
				2013	\$1.54
				2012	\$0.01
				2011	\$2.18
				2010	\$2.31
				2009	\$2.25
				2008	\$3.11
				2004	\$0.08
				1998	\$0.00
				1997	\$5.45
		69-6975-27103	Refund Interest Revenue	2021	(\$3.69)
				Fund Total:	\$1,760.65



#### Fund Revenue Distribution For Period

From 09-01-2021 To 09-30-2021

District	Fund	Account	Description	Year	Period Revenue
			Dis	trict Total:	\$1,760.65
			Totals by Yea	ar: 2021	(\$3.69)
				2020	\$428.21
				2019	\$377.61
				2018	\$332.16
				2017	\$292.01
				2016	\$164.52
				2015	\$133.13
				2014	\$1.58
				2013	\$4.28
				2012	\$0.02
				2011	\$5.25
				2010	\$5.25
				2009	\$4.88
				2008	\$6.46
				2004	\$0.15

1998

1997

\$0.23

\$8.60



### Fund Revenue Distribution For Period

District Fund	Account	Description	Year	Period Revenue
DO NOT USE - S	EE PARRPRD			
70-701	1 RIVER ROAD PARK & REC - GAP B	OND		
	70-7011-27101	Revenue	1998	\$0.01
			Fund Total:	\$0.01
			District Total:	\$0.01
			Totals by Year: 1998	\$0.01



#### Fund Revenue Distribution For Period

District	Fund	Account	Description	Year	Period Revenue
DO NOT	USE - S	EE PAWPRD			
	70-7021	WILLAMALANE PARK & RE	CREATION DIST - GAP BONDS		
		70-7021-27101	Revenue	1998	\$0.04
		70-7021-27102	Interest Revenue	1998	\$0.00
				Fund Total:	\$0.04
				District Total:	\$0.04
				Totals by Year: 1998	\$0.04



### Fund Revenue Distribution For Period

District	Fund	Account	Description	Year	Period Revenue
RIVER F	ROAD PA	RK & RECREATION DISTR	ICT		
	70-701	0 RIVER ROAD PARK & F	RECREATION DISTRICT		
		70-7010-27101	Revenue	2020	\$764.64
				2019	\$652.51
				2018	\$537.54
				2017	\$438.23
				2016	\$226.63
				2015	\$170.69
				2014	\$2.27
				2013	\$5.93
				2012	\$0.03
				2011	\$6.49
				2010	\$6.18
				2009	\$5.52
				2008	\$5.61
				2004	\$0.12
				1998	\$0.45
				1997	\$6.74
		70-7010-27102	Interest Revenue	2020	\$64.60
				2019	\$79.44
				2018	\$116.19
				2017	\$134.23
				2016	\$97.87
				2015	\$91.96
				2014	\$1.11
				2013	\$3.34
				2012	\$0.02
				2011	\$4.61
				2010	\$4.83
				2009	\$4.72
				2008	\$5.25
				2004	\$0.16
				1998	\$0.00
				1997	\$11.65
		70-7010-27103	Refund Interest Revenue	2021	(\$7.14)
				Fund Total:	\$3,442.42



#### Fund Revenue Distribution For Period

From 09-01-2021 To 09-30-2021

District Fund Description Year **Period Revenue** Account **District Total:** \$3,442.42 Totals by Year: 2021 (\$7.14) 2020 \$829.24 2019 \$731.95 2018 \$653.73 2017 \$572.46 2016 \$324.50 2015 \$262.65 2014 \$3.38 2013 \$9.27 2012 \$0.05 2011 \$11.10 2010 \$11.01 2009 \$10.24 2008 \$10.86 2004 \$0.28

1998

1997

\$0.45

\$18.39



### Fund Revenue Distribution For Period

District	Fund	Account	Description	Year	Period Revenue
WILLAN	IALANE	PARK & RECREATION DIST	RICT		
	70-702	0 WILLAMALANE PARK 8	RECREATION DISTRICT		
		70-7020-27101	Revenue	2020	\$4,415.83
				2019	\$3,848.30
				2018	\$3,177.54
				2017	\$2,614.28
				2016	\$1,358.97
				2015	\$1,017.76
				2014	\$12.95
				2013	\$33.69
				2012	\$0.13
				2011	\$30.68
				2010	\$28.89
				2009	\$26.32
				2008	\$30.76
				2004	\$0.66
				1998	\$1.95
				1997	\$28.73
		70-7020-27102	Interest Revenue	2020	\$372.99
				2019	\$468.56
				2018	\$686.99
				2017	\$800.97
				2016	\$586.67
				2015	\$548.29
				2014	\$6.34
				2013	\$18.95
				2012	\$0.08
				2011	\$21.78
				2010	\$22.59
				2009	\$22.51
				2008	\$28.88
				2004	\$0.82
				1998	\$0.00
				1997	\$49.66
		70-7020-27103	Refund Interest Revenue	2021	(\$41.26)
				Fund Total:	\$20,222.26



#### Fund Revenue Distribution For Period

From 09-01-2021 To 09-30-2021

District Fund Description Year **Period Revenue** Account **District Total:** \$20,222.26 Totals by Year: 2021 (\$41.26)2020 \$4,788.82 2019 \$4,316.86 2018 \$3,864.53 2017 \$3,415.25 \$1,945.64 2016 2015 \$1,566.05 2014 \$19.29 2013 \$52.64 2012 \$0.21 2011 \$52.46 2010 \$51.48 2009 \$48.83 2008 \$59.64 2004 \$1.48

1998

1997

\$1.95

\$78.39



#### Fund Revenue Distribution For Period

District	Fund	Account	Description		Year	Period Revenue
ALSEA S	SCHOOL	DISTRICT 7J				
	45-4114	ALSEA SCHOOL DISTRICT 7J				
		45-4114-27101	Revenue		2020	\$3.82
					2019	\$3.26
					2018	\$2.68
					2017	\$2.21
					2016	\$1.13
					2015	\$0.85
					2014	\$0.01
					2013	\$0.03
					2011	\$0.03
					2010	\$0.03
					2009	\$0.03
					2008	\$0.03
					1997	\$0.03
		45-4114-27102	Interest Revenue		2020	\$0.52
					2019	\$0.58
					2018	\$0.76
					2017	\$0.94
					2016	\$0.65
					2015	\$0.58
					2014	\$0.01
					2013	\$0.02 \$0.03
					2011 2010	\$0.03 \$0.04
					2010	\$0.04 \$0.03
					2009	\$0.03
					1997	\$0.07
		45-4114-27103	Refund Interest Revenue		2021	(\$0.04)
				Fund	Total:	\$18.37
				District	Total:	\$18.37
				Totals by Year:	2021	(\$0.04)
					2020	\$4.34
					2019	\$3.84
					2018	\$3.44
					2017	\$3.15
					2016	\$1.78
					2015	\$1.43
					2014	\$0.02
					2013	\$0.05
					2011	\$0.06
					2010	\$0.07
					2009	\$0.06
					2008	\$0.07
					1997	\$0.10
					ושטו	φυ.10



#### Fund Revenue Distribution For Period

District	Fund	Account	Description	Year	Period Revenue
BETHEL	SCHOO	L DISTRICT 52			
	45-4052				
		45-4052-27101	Revenue	2020	\$6,460.84
				2019	\$5,511.03
				2018	\$4,480.96
				2017	\$3,602.70
				2016	\$1,802.60
				2015	\$1,810.32
				2014	\$21.85
				2013	\$55.14
				2012	\$0.25
				2011	\$61.54
				2010	\$59.24
				2009	\$60.98
				2008	\$69.01
				2004	\$1.35
				1998	\$4.46
				1997	\$62.80
		45-4052-27102	Interest Revenue	2020	\$843.52
		10 1002 27 102	interest revenue	2019	\$1,002.45
				2018	\$1,291.12
				2017	\$1,481.29
				2016	\$989.98
				2015	\$1,245.70
				2014	\$16.55
				2013	\$47.96
				2012	\$0.24
				2012	\$67.55
				2010	\$71.58
				2009	\$80.60
				2009	\$97.77
				2004	\$2.56
					\$0.00
				1998	
		45-4052-27103	Refund Interest Revenue	1997 2021	\$167.80 (\$60.36)
				_	
			_	Fund Total:	\$31,411.38
	47-4521				
		47-4521-27101	Revenue	2020	\$2,368.43
				2019	\$1,721.51
				2018	\$1,386.75
				2017	\$1,151.16
				2016	\$582.40
		47-4521-27102	Interest Revenue	2020	\$309.21
				2019	\$313.12
				2018	\$399.58
				2017	\$473.34
				2016	\$319.84
		47-4521-27103	Refund Interest Revenue	2021	(\$22.13)
				Fund Total	\$Q 003 21
				Fund Total:	\$9,003.



#### Fund Revenue Distribution For Period

From 09-01-2021 To 09-30-2021

District Fund Description Year **Period Revenue** Account **District Total:** \$40,414.59 Totals by Year: 2021 (\$82.49) 2020 \$9,982.00 2019 \$8,548.11 2018 \$7,558.41 2017 \$6,708.49 \$3,694.82 2016 2015 \$3,056.02 2014 \$38.40 2013 \$103.10 2012 \$0.49 2011 \$129.09 2010 \$130.82 2009 \$141.58 2008 \$166.78 2004 \$3.91

1998

1997

\$4.46

\$230.60



### Fund Revenue Distribution For Period

District	Fund	Account	Description	Year	Period Revenue
BLACHL	у ѕсно	OL DISTRICT 90			
	45-4090	BLACHLY SCHOOL DISTRICT			
		45-4090-27101	Revenue	2020	\$121.58
				2019	
				2018	
				2017	
				2016	
				2015	
				2014	
				2013 2011	
				2010	
				2009	
				2008	
				2004	
				1998	
				1997	
		45-4090-27102	Interest Revenue	2020	
				2019	\$18.93
				2018	\$24.03
				2017	
				2016	
				2015	
				2014	
				2013	
				2011	
				2010 2009	
				2008	
				2004	
				1998	
				1997	
		45-4090-27103	Refund Interest Revenue	2021	
				Fund Tota	l: \$575.46
				District Tota	l: \$575.46
				Totals by Year: 2021	(\$1.14)
				2020	
				2019	
				2018	
				2017	
				2016	
				2015	
				2014	
				2013	
				2011	
				2010	
				2009	
				2008	
				2004	
				1998	
				1997	



#### Fund Revenue Distribution For Period

District	Fund	Account	Description	Year	Period Revenue
CRESW	ELL SCH	HOOL DISTRICT 40			
	45-4040	CRESWELL SCHOOL DISTRICT 40			
		45-4040-27101	Revenue	2020	\$1,886.43
				2019	\$1,666.30
				2018	\$1,402.96
				2017	\$1,145.19
				2016	\$653.50
				2015	\$490.78
				2014	\$6.08
				2013	\$15.47
				2012	\$0.07
				2011	\$17.34
				2010	\$16.47
				2009	\$14.64
				2008	\$16.92
				2004	\$0.30
				1998	\$0.55
				1997	\$7.67
		45-4040-27102	Interest Revenue	2020	\$246.28
				2019	\$303.13
				2018	\$404.20
				2017	\$470.86
				2016	\$358.89
				2015	\$337.74
				2014	\$4.60
				2013	\$13.46
				2012	\$0.07
				2011	\$19.04
				2010	\$19.90
				2009	\$19.35
				2008	\$24.03
				2004	\$0.56
				1998	\$0.00
				1997	\$20.49
		45-4040-27103	Refund Interest Revenue	2021	(\$17.62)
				Fund Total:	\$9,565.65



Run: 10/5/2021 7:33:18 AM

### LANE COUNTY

#### Fund Revenue Distribution For Period

From 09-01-2021 To 09-30-2021

District Fund Description Year **Period Revenue** Account **District Total:** \$9,565.65 Totals by Year: 2021 (\$17.62)2020 \$2,132.71 2019 \$1,969.43 2018 \$1,807.16 2017 \$1,616.05 \$1,012.39 2016 2015 \$828.52 2014 \$10.68 2013 \$28.93 2012 \$0.14 2011 \$36.38 2010 \$36.37 2009 \$33.99 2008 \$40.95 2004 \$0.86

1998

1997

\$0.55

\$28.16



## Fund Revenue Distribution For Period

District	Fund	Account	Description	Year	Period Revenue
CROW-	APPLEG	ATE-LORANE SCHOOL DIS	TRICT 66		
	45-406	6 CROW-APPLEGATE-LO	PRANE SCHOOL DISTRICT 66		
		45-4066-27101	Revenue	2020	\$699.57
				2019	\$582.23
				2018	\$472.60
				2017	\$371.26
				2016	\$162.46
				2015	\$118.17
				2014	\$1.41
				2013	\$3.56
				2012	\$0.02
				2011	\$4.31
				2010	\$4.24
				2009	\$3.96
				2008	\$4.61
				2004	\$0.08
				1998	\$0.31
				1997	\$4.42
		45-4066-27102	Interest Revenue	2020	\$91.32
				2019	\$105.89
				2018	\$136.22
				2017	\$152.60
				2016	\$89.22
				2015	\$81.29
				2014	\$1.07
				2013	\$3.09
				2012	\$0.02
				2011	\$4.74
				2010	\$5.12
				2009	\$5.23
				2008	\$6.63
				2004	\$0.16
				1998	\$0.00
				1997	\$11.81
		45-4066-27103	Refund Interest Revenue	2021	(\$6.54)
				Fund Total:	\$3,121.08



Run: 10/5/2021 7:33:18 AM

# LANE COUNTY

#### Fund Revenue Distribution For Period

From 09-01-2021 To 09-30-2021

District	Fund	Account	Description	Year	Period Revenue
				District Total	l: \$3,121.08
				Totals by Year: 2021	(\$6.54)
				2020	\$790.89
				2019	\$688.12
				2018	\$608.82
				2017	\$523.86
				2016	\$251.68
				2015	\$199.46
				2014	\$2.48
				2013	
				2012	
				2011	
				2010	
				2009	
				2008	
				2004	

1998

1997

\$0.31

\$16.23



#### Fund Revenue Distribution For Period

District	Fund	Account	Description	Year	Period Revenue
EUGEN	E SCHO	OL DISTRICT 4J			
	45-400	4 EUGENE SCHOOL DISTRICT 4J			
		45-4004-27101	Revenue	2020	\$49,518.11
				2019	\$41,897.65
				2018	\$31,371.99
				2017	\$25,066.54
				2016	\$12,636.59
				2015	\$9,420.87
				2014	\$112.90
				2013	\$280.62
				2012	\$1.18
				2011	\$304.95
				2010	\$298.82
				2009	\$290.72
				2008	\$318.93
				2004	\$5.88
				1998	\$15.86
				1997	\$237.84
		45-4004-27102	Interest Revenue	2020	\$6,465.06
				2019	\$7,620.99
				2018	\$9,039.27
				2017	\$10,306.58
				2016	\$6,939.89
				2015	\$6,482.64
				2014	\$85.46
				2013	\$244.05
				2012	\$1.14
				2011	\$334.65
				2010	\$361.12
				2009	\$384.27
				2008	\$459.41
				2004	\$11.14
				1998	\$0.00
				1997	\$635.47
		45-4004-27103	Refund Interest Revenue	2021	(\$462.66)
				Fund Total:	\$220,687.93



#### Fund Revenue Distribution For Period

From 09-01-2021 To 09-30-2021

Period Revenue District Fund Description Account Year **District Total:** \$220,687.93 Totals by Year: 2021 (\$462.66) 2020 \$55,983.17 2019 \$49,518.64 2018 \$40,411.26 2017 \$35,373.12 \$19,576.48 2016 2015 \$15,903.51 2014 \$198.36 2013 \$524.67 2012 \$2.32 2011 \$639.60 2010 \$659.94 2009 \$674.99 2008 \$778.34 2004 \$17.02

1998

1997

\$15.86

\$873.31



#### Fund Revenue Distribution For Period

District	Fund	Account	Description	Year	Period Revenue
FERN R	IDGE SC	HOOL DISTRICT 28J			
	45-402	8 FERN RIDGE SCHO	OL DISTRICT 28J		
		45-4028-27101	Revenue	2020	\$2,525.80
				2019	\$2,195.38
				2018	\$1,777.08
				2017	\$1,446.57
				2016	\$734.33
				2015	\$552.13
				2014	\$6.65
				2013	\$17.08
				2012	\$0.08
				2011	\$18.92
				2010	\$17.88
				2009	\$15.85
				2008	\$17.81
				2004	\$0.36
				1998	\$1.10
				1997	\$10.65
		45-4028-27102	Interest Revenue	2020	\$329.76
				2019	\$399.35
				2018	\$512.00
				2017	\$594.80
				2016	\$403.29
				2015	\$379.92
				2014	\$5.02
				2013	\$14.85
				2012	\$0.07
				2011	\$20.78
				2010	\$21.60
				2009	\$20.96
				2008	\$25.28
				2004	\$0.69
				1998	\$0.00
				1997	\$28.47
		45-4028-27103	Refund Interest Revenue	2021	(\$23.60)
				Fund Total:	\$12,070.91



Run: 10/5/2021 7:33:18 AM

# LANE COUNTY

#### Fund Revenue Distribution For Period

From 09-01-2021 To 09-30-2021

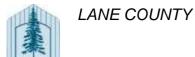
District	Fund	Account	Description	Year	Period Revenue
				District Total:	\$12,070.91
				Totals by Year: 2021	(\$23.60)
				2020	\$2,855.56
				2019	\$2,594.73
				2018	\$2,289.08
				2017	\$2,041.37
				2016	\$1,137.62
				2015	\$932.05
				2014	\$11.67
				2013	\$31.93
				2012	\$0.15
				2011	\$39.70
				2010	\$39.48
				2009	\$36.81
				2008	\$43.09
				2004	\$1.05
					*

1998

1997

\$1.10

\$39.12



### Fund Revenue Distribution For Period

District	Fund	Account	Description	Year	Period Revenue
HARRIS	BURG SC	CHOOL DISTRICT 7			
	45-4055	HARRISBURG SCHOOL DISTRICT/W	YATT		
		45-4055-27101	Revenue	1997	\$0.07
		45-4055-27102	Interest Revenue	1997	\$0.18
				Fund Total:	\$0.25
	45-4155	HARRISBURG SCHOOL DISTRICT			
		45-4155-27101	Revenue	2020	\$71.87
				2019	\$61.18
				2018	\$64.28
				2017	\$50.68
				2016	\$26.08
				2015	\$20.12
				2014	\$0.23
				2013	\$0.59
				2011	\$0.69
				2010	\$0.67
				2009	\$0.58
				2008	\$0.67
				2004	\$0.01
				1998	\$0.04
				1997	\$0.50
		45-4155-27102	Interest Revenue	2020	\$9.37
				2019	\$11.15
				2018	\$18.54
				2017	\$20.82
				2016	\$14.32
				2015	\$13.82
				2014	\$0.18
				2013	\$0.52
				2011	\$0.77
				2010	\$0.81
				2009	\$0.77
				2008	\$0.97
				2004	\$0.03
				1998	\$0.00
				1997	\$1.33
		45-4155-27103	Refund Interest Revenue	2021	(\$0.67)
				Fund Total:	\$390.92
	47-4111	HARRISBURG SCHOOL DISTRICT			\$333.3 <b>2</b>
		47-4111-27101	Revenue	2020	\$24.67
				2019	\$22.74
		47-4111-27102	Interest Revenue	2020	\$3.20
		-		2019	\$4.12
		47-4111-27103	Refund Interest Revenue	2021	(\$0.23)
				Fund Total:	\$54.50



Run: 10/5/2021 7:33:18 AM

## LANE COUNTY

#### Fund Revenue Distribution For Period

From 09-01-2021 To 09-30-2021

District	Fund	Account	Description	Year	Period Revenue
			District	Total:	\$445.67
			Totals by Year:	2021	(\$0.90)
				2020	\$109.11
				2019	\$99.19
				2018	\$82.82
				2017	\$71.50
				2016	\$40.40
				2015	\$33.94
				2014	\$0.41
				2013	\$1.11
				2011	\$1.46
				2010	\$1.48
				2009	\$1.35
				2008	\$1.64
				2004	\$0.04

1998

1997

\$0.04

\$2.08



#### Fund Revenue Distribution For Period

District	Fund	Account	Description	Year	Period Revenue
JUNCTI	ON CITY	SCHOOL DISTRICT 69			
	45-406	9 JUNCTION CITY SCH	HOOL DISTRICT 69		
		45-4069-27101	Revenue	2020	\$2,805.81
				2019	\$2,401.70
				2018	\$1,941.17
				2017	\$1,575.13
				2016	\$804.06
				2015	\$444.45
				2014	\$5.38
				2013	\$13.26
				2012	\$0.06
				2011	\$14.67
				2010	\$14.04
				2009	\$12.80
				2008	\$14.31
				2004	\$0.28
				1998	\$1.18
				1997	\$16.98
		45-4069-27102	Interest Revenue	2020	\$366.32
				2019	\$436.86
				2018	\$559.34
				2017	\$647.63
				2016	\$441.61
				2015	\$305.86
				2014	\$4.07
				2013	\$11.52
				2012	\$0.06
				2011	\$16.10
				2010	\$16.96
				2009	\$16.92
				2008	\$20.41
				2004	\$0.53
				1998	\$0.00
				1997	\$45.36
		45-4069-27103	Refund Interest Revenue	2021	(\$26.21)
				Fund Total:	\$12,928.62



#### Fund Revenue Distribution For Period

From 09-01-2021 To 09-30-2021

District Fund Description Year **Period Revenue** Account **District Total:** \$12,928.62 Totals by Year: 2021 (\$26.21)2020 \$3,172.13 2019 \$2,838.56 2018 \$2,500.51 2017 \$2,222.76 \$1,245.67 2016 2015 \$750.31 2014 \$9.45 2013 \$24.78 2012 \$0.12 2011 \$30.77 2010 \$31.00 2009 \$29.72 2008 \$34.72 2004 \$0.81

1998

1997

\$1.18

\$62.34



#### Fund Revenue Distribution For Period

District	Fund	Account	Description	Year	Period Revenue
LANE C	OMMUN	ITY COLLEGE			
	48-418	D LANE COMMUNITY COLLEGE			
		48-4180-27101	Revenue	2020	\$12,681.25
				2019	\$9,398.43
				2018	\$7,698.08
				2017	\$6,268.08
				2016	\$3,179.19
				2015	\$2,323.88
				2014	\$29.54
				2013	\$75.13
				2012	\$0.34
				2011	\$84.86
				2010	\$79.16
				2009	\$72.17
				2008	\$80.74
				2004	\$1.66
				1998	\$5.26
				1997	\$71.10
		48-4180-27102	Interest Revenue	2020	\$1,655.66
				2019	\$1,709.55
				2018	\$2,218.09
				2017	\$2,577.21
				2016	\$1,745.96
				2015	\$1,599.06
				2014	\$22.36
				2013	\$65.34
				2012	\$0.33
				2011	\$93.14
				2010	\$95.68
				2009	\$95.40
				2008	\$114.60
				2004	\$3.14
				1998	\$0.00
				1997	\$189.98
		48-4180-27103	Refund Interest Revenue	2021	(\$118.48)
				Fund Total:	\$54,115.89



#### Fund Revenue Distribution For Period

From 09-01-2021 To 09-30-2021

District	Fund	Account	Description	Year	Period Revenue
				District Total:	\$54,115.89
				Totals by Year: 2021	(\$118.48)
				2020	\$14,336.91
				2019	\$11,107.98
				2018	\$9,916.17
				2017	\$8,845.29
				2016	\$4,925.15
				2015	\$3,922.94
				2014	\$51.90
				2013	\$140.47
				2012	\$0.67
				2011	\$178.00
				2010	\$174.84
				2009	\$167.57
				2008	\$195.34
				2004	\$4.80
					ψσ

1998

1997

\$5.26

\$261.08



#### Fund Revenue Distribution For Period

District	Fund	Account	Description	Year	Period Revenue
LANE E	DUCATIO	ON SERVICE DISTRICT			
	05-000	0 LANE EDUCATION SE	ERVICE DISTRICT		
		05-0000-27101	Revenue	2020	\$2,913.66
				2019	\$2,477.29
				2018	\$2,019.17
				2017	\$1,641.00
				2016	\$836.08
				2015	\$627.68
				2014	\$7.58
				2013	\$19.16
				2012	\$0.09
				2011	\$21.37
				2010	\$20.42
				2009	\$18.75
				2008	\$20.62
				2004	\$0.42
				1998	\$1.29
				1997	\$18.35
		05-0000-27102	Interest Revenue	2020	\$380.41
				2019	\$450.62
				2018	\$581.83
				2017	\$674.72
				2016	\$459.15
				2015	\$431.89
				2014	\$5.73
				2013	\$16.65
				2012	\$0.08
				2011	\$23.46
				2010	\$24.68
				2009	\$24.79
				2008	\$29.72
				2004	\$0.79
				1998	\$0.00
				1997	\$49.03
		05-0000-27103	Refund Interest Revenue	2021	(\$27.22)
				Fund Total:	\$13,769.26



### LANE COUNTY

#### Fund Revenue Distribution For Period

From 09-01-2021 To 09-30-2021

District	Fund	Account	Description		Year	Period Revenue
				Distric	t Total:	\$13,769.26
				Totals by Year:	2021	(\$27.22)
					2020	\$3,294.07
					2019	\$2,927.91
					2018	\$2,601.00
					2017	\$2,315.72
					2016	\$1,295.23
					2015	\$1,059.57
					2014	\$13.31
					2013	\$35.81
					2012	\$0.17
					2011	\$44.83
					2010	\$45.10
					2009	\$43.54
					2008	\$50.34
					2004	\$1.21

1998

1997

\$1.29

\$67.38



# LANE COUNTY

#### Fund Revenue Distribution For Period

District	Fund	Account	Description	Year	Period Revenue
LINCOL	N COUN	TY SCHOOL DISTRICT 143			
	45-414	B LINCOLN COUNTY SCH	HOOL DISTRICT		
		45-4143-27101	Revenue	2020	\$98.79
				2019	\$81.37
				2018	\$68.45
				2017	\$55.80
				2016	\$28.66
				2015	\$21.88
				2014	\$0.26
				2013	\$0.66
				2011	\$0.81
				2010	\$0.77
				2009	\$0.69
				2008	\$0.74
				2004	\$0.01
				1998	\$0.05
				1997	\$0.65
		45-4143-27102	Interest Revenue	2020	\$12.92
				2019	\$14.78
				2018	\$19.73
				2017	\$22.97
				2016	\$15.74
				2015	\$15.05
				2014	\$0.20
				2013	\$0.58
				2011	\$0.89
				2010	\$0.93
				2009	\$0.92
				2008	\$1.06
				2004	\$0.02
				1998	\$0.00
				1997	\$1.73
		45-4143-27103	Refund Interest Revenue	2021	(\$0.92)
				Fund Total:	\$466.19
	45-416		HOOL DISTRICT 165		
		45-4165-27101	Revenue	1997	\$0.05
		45-4165-27102	Interest Revenue	1997	\$0.14
				Fund Total:	\$0.19



#### Fund Revenue Distribution For Period

From 09-01-2021 To 09-30-2021

District	Fund	Account	Description		Year	Period Revenue
				Distric	t Total:	\$466.38
				Totals by Year:	2021	(\$0.92)
					2020	\$111.71
					2019	\$96.15
					2018	\$88.18
					2017	\$78.77
					2016	\$44.40
					2015	\$36.93
					2014	\$0.46
					2013	\$1.24
					2011	\$1.70
					2010	\$1.70
					2009	\$1.61
					2008	\$1.80
					2004	\$0.03

1998

1997

\$0.05

\$2.57



#### Fund Revenue Distribution For Period

District	Fund	Account	Description		Year	Period Revenue
LINN-BE	NTON-L	INCOLN ESD				
	45-4170	0 LINN-BENTON-LINCOLN ESD				
		45-4170-27101	Revenue		2020	\$11.74
					2019	\$9.90
					2018	\$8.19
					2017	\$6.75
					2016	\$3.45
					2015	\$2.62
					2014	\$0.02
					2013	\$0.07
					2011	\$0.09
					2010	\$0.09
					2009	\$0.08
					2008	\$0.09
					1997	\$0.08
		45-4170-27102	Interest Revenue		2020	\$1.52
					2019	\$1.82
					2018	\$2.39
					2017	\$2.76
					2016	\$1.89
					2015	\$1.80
					2014	\$0.02
					2013	\$0.07
					2011	\$0.10
					2010	\$0.10
					2009	\$0.10
					2008	\$0.12
					1997	\$0.22
		45-4170-27103	Refund Interest Revenue		2021	(\$0.11)
				Fun	d Total:	\$55.97
				Distric	t Total:	\$55.97
				Totals by Year:	2021	(\$0.11)
					2020	\$13.26
					2019	\$11.72
					2018	\$10.58
					2017	\$9.51
					2016	\$5.34
					2015	\$4.42
					2014	\$0.04
					2013	\$0.14
					2011	\$0.19
					2010	\$0.19
					2009	\$0.18
					2009	\$0.13
					1997	\$0.30



### Fund Revenue Distribution For Period

District	Fund	Account	Description	Year	Period Revenue
LOWEL	L SCHO	OL DISTRICT 71			
	45-407	1 LOWELL SCHOOL DISTRICT 71			
		45-4071-27101	Revenue	2020	\$574.07
				2019	\$488.55
				2018	\$394.74
				2017	\$264.84
				2016	\$128.02
				2015	\$94.65
				2014	\$1.12
				2013	\$2.82
				2012	\$0.01
				2011	\$3.32
				2010	\$3.10
				2009	\$2.88
				2008	\$3.20
				2004	\$0.07
				1998	\$0.22
				1997	\$3.07
		45-4071-27102	Interest Revenue	2020	\$74.94
				2019	\$88.86
				2018	\$113.73
				2017	\$108.90
				2016	\$70.28
				2015	\$65.15
				2014	\$0.85
				2013	\$2.46
				2012	\$0.01
				2011	\$3.64
				2010	\$3.75
				2009	\$3.80
				2008	\$4.61
				2004	\$0.13
				1998	\$0.00
				1997	\$8.19
		45-4071-27103	Refund Interest Revenue	2021	(\$5.36)
				Fund Total:	\$2,508.62



#### Fund Revenue Distribution For Period

From 09-01-2021 To 09-30-2021

District Fund Description Year **Period Revenue** Account **District Total:** \$2,508.62 Totals by Year: 2021 (\$5.36)2020 \$649.01 2019 \$577.41 2018 \$508.47 2017 \$373.74 2016 \$198.30 2015 \$159.80 2014 \$1.97 2013 \$5.28 2012 \$0.02 2011 \$6.96 2010 \$6.85 2009 \$6.68 2008 \$7.81 2004 \$0.20

1998

1997

\$0.22

\$11.26



### Fund Revenue Distribution For Period

District	Fund	Account	Description	Year	Period Revenue
MAPLE	TON SCH	HOOL DISTRICT 32			
	45-403	2 MAPLETON SCHOOL DISTRICT 32			
		45-4032-27101	Revenue	2020	\$338.01
				2019	\$291.89
				2018	\$236.07
				2017	\$193.57
				2016	\$98.54
				2015	\$57.67
				2014	\$0.68
				2013	\$1.77
				2012	\$0.01
				2011	\$2.03
				2010	\$2.02
				2009	\$1.87
				2008	\$2.14
				2004	\$0.04
				1998	\$0.14
				1997	\$2.03
		45-4032-27102	Interest Revenue	2020	\$44.12
				2019	\$53.06
				2018	\$68.00
				2017	\$79.59
				2016	\$54.09
				2015	\$39.67
				2014	\$0.52
				2013	\$1.55
				2012	\$0.01
				2011	\$2.23
				2010	\$2.44
				2009	\$2.47
				2008	\$3.07
				2004	\$0.08
				1998	\$0.00
				1997	\$5.41
		45-4032-27103	Refund Interest Revenue	2021	(\$3.16)
				Fund Total:	\$1,581.63



# LANE COUNTY

#### Fund Revenue Distribution For Period

From 09-01-2021 To 09-30-2021

District	Fund	Account	Description	Year	r Period Revenue
				District Total	al: \$1,581.63
				Totals by Year: 2021	1 (\$3.16)
				2020	382.13
				2019	9 \$344.95
				2018	8 \$304.07
				2017	7 \$273.16
				2016	§152.63
				2015	5 \$97.34
				2014	4 \$1.20
				2013	
				2012	
				2011	
				2010	
				2009	
				2008	
				2004	

1998

1997

\$0.14

\$7.44



### Fund Revenue Distribution For Period

District	Fund	Account	Description	Year	Period Revenue
MARCO	LA SCHO	OOL DISTRICT 79J			
	45-407	9 MARCOLA SCHOOL DIST	RICT 79J		
		45-4079-27101	Revenue	2020	\$505.81
				2019	\$431.10
				2018	\$349.14
				2017	\$282.49
				2016	\$145.12
				2015	\$108.16
				2014	\$0.89
				2013	\$2.24
				2012	\$0.01
				2011	\$2.47
				2010	\$2.37
				2009	\$2.09
				2008	\$2.36
				2004	\$0.05
				1998	\$0.20
				1997	\$2.90
		45-4079-27102	Interest Revenue	2020	\$66.04
				2019	\$78.44
				2018	\$100.61
				2017	\$116.13
				2016	\$79.73
				2015	\$74.43
				2014	\$0.68
				2013	\$1.95
				2012	\$0.01
				2011	\$2.71
				2010	\$2.86
				2009	\$2.77
				2008	\$3.40
				2004	\$0.09
				1998	\$0.00
				1997	\$7.75
		45-4079-27103	Refund Interest Revenue	2021	(\$4.73)
				Fund Total:	\$2,370.27



#### Fund Revenue Distribution For Period

From 09-01-2021 To 09-30-2021

District Total:  Totals by Year: 2021 2020 2019 2018 2017 2016 2015	\$2,370.27 (\$4.73) \$571.85
2020 2019 2018 2017 2016	
2019 2018 2017 2016	\$571.85
2018 2017 2016	
2017 2016	\$509.54
2016	\$449.75
	\$398.62
2015	\$224.85
2010	\$182.59
2014	\$1.57
2013	\$4.19
2012	\$0.02
2011	\$5.18
2010	\$5.23
2009	\$4.86
2008	\$5.76
2004	\$0.14

1998

1997

\$0.20

\$10.65



### Fund Revenue Distribution For Period

District	Fund	Account	Description	Year	Period Revenue
MCKEN	ZIE SCH	OOL DISTRICT 68			
	45-406	8 MCKENZIE SCHOOL DIS	TRICT 68		
		45-4068-27101	Revenue	2020	\$721.94
				2019	\$613.75
				2018	\$504.34
				2017	\$410.10
				2016	\$302.01
				2015	\$227.13
				2014	\$2.76
				2013	\$7.13
				2012	\$0.03
				2011	\$7.78
				2010	\$7.45
				2009	\$6.69
				2008	\$7.48
				2004	\$0.15
				1998	\$0.52
				1997	\$4.77
		45-4068-27102	Interest Revenue	2020	\$94.22
				2019	\$111.66
				2018	\$145.31
				2017	\$168.65
				2016	\$165.86
				2015	\$156.30
				2014	\$2.10
				2013	\$6.21
				2012	\$0.03
				2011	\$8.53
				2010	\$9.00
				2009	\$8.84
				2008	\$10.83
				2004	\$0.29
				1998	\$0.00
				1997	\$12.73
		45-4068-27103	Refund Interest Revenue	2021	(\$6.75)
				Fund Total:	\$3,717.84



#### Fund Revenue Distribution For Period

From 09-01-2021 To 09-30-2021

District Fund Description Year **Period Revenue** Account **District Total:** \$3,717.84 Totals by Year: 2021 (\$6.75)2020 \$816.16 2019 \$725.41 2018 \$649.65 2017 \$578.75 2016 \$467.87 2015 \$383.43 2014 \$4.86 2013 \$13.34 2012 \$0.06 2011 \$16.31 2010 \$16.45 2009 \$15.53 2008 \$18.31 2004 \$0.44

1998

1997

\$0.52

\$17.50



#### Fund Revenue Distribution For Period

District	Fund Account	Description	Year	Period Revenue
MONRO	E SCHOOL DISTRICT 1J			
	45-4102 MONROE SCHOOL DISTRICT 1	J		
	45-4102-27101	Revenue	2020	\$30.27
			2019	\$26.29
			2018	\$26.49
			2017	\$13.85
			2016	\$7.18
			2015	\$5.33
			2014	\$0.06
			2013	\$0.17
			2011	\$0.19 \$0.18
			2010 2009	\$0.18 \$0.17
			2009	\$0.17 \$0.18
			1998	\$0.18
			1997	\$0.21
	45-4102-27102	Interest Revenue	2020	\$3.95
	40 4102 21102	merest revende	2019	\$4.77
			2018	\$7.65
			2017	\$5.66
			2016	\$3.96
			2015	\$3.67
			2014	\$0.05
			2013	\$0.15
			2011	\$0.21
			2010	\$0.22
			2009	\$0.22
			2008	\$0.27
			2004	\$0.01
			1998	\$0.00
			1997	\$0.56
	45-4102-27103	Refund Interest Revenue	2021	(\$0.28)
			Fund Total:	\$141.65
			District Total:	\$141.65
			Totals by Year: 2021	(\$0.28)
			2020	\$34.22
			2019	\$31.06
			2018	\$34.14
			2017	\$19.51
			2016	\$11.14
			2015	\$9.00
			2014	\$0.11
			2013	\$0.32
			2011	\$0.40
			2010	\$0.40
			2009	\$0.39
			2008	\$0.45
			2004	\$0.43
			1998	\$0.01
			1330	ψ0.01



### Fund Revenue Distribution For Period

District	Fund	Account	Description	Year	Period Revenue
OAKRID	GE SCH	OOL DISTRICT 76			
	45-407	OAKRIDGE SCHOOL DISTRICT 76			
		45-4076-27101	Revenue	2020	\$633.82
				2019	\$540.92
				2018	\$428.19
				2017	\$354.36
				2016	\$183.50
				2015	\$135.55
				2014	\$1.61
				2013	\$4.16
				2012	\$0.02
				2011	\$4.39
				2010	\$4.15
				2009	\$4.49
				2008	\$5.19
				2004	\$0.10
				1998	\$0.26
				1997	\$3.75
		45-4076-27102	Interest Revenue	2020	\$82.73
				2019	\$98.37
				2018	\$123.34
				2017	\$145.72
				2016	\$100.76
				2015	\$93.26
				2014	\$1.22
				2013	\$3.63
				2012	\$0.02
				2011	\$4.82
				2010	\$5.03
				2009	\$5.93
				2008	\$7.31
				2004	\$0.19
				1998	\$0.00
				1997	\$10.01
		45-4076-27103	Refund Interest Revenue	2021	(\$5.92)
				Fund Total:	\$2,980.88



### LANE COUNTY

#### Fund Revenue Distribution For Period

From 09-01-2021 To 09-30-2021

istrict	Fund	Account	Description	Year	Period Revenue
			District	Total:	\$2,980.88
			Totals by Year:	2021	(\$5.92)
				2020	\$716.55
				2019	\$639.29
				2018	\$551.53
				2017	\$500.08
				2016	\$284.26
				2015	\$228.81
				2014	\$2.83
				2013	\$7.79
				2012	\$0.04
				2011	\$9.21
				2010	\$9.18
				2009	\$10.42
				2008	\$12.50

2004

1998

1997

\$0.29

\$0.26

\$13.76



#### Fund Revenue Distribution For Period

From 09-01-2021 To 09-30-2021

District	Fund	Account	Description	Year	Period Revenue
PLEASA	ANT HILL	. SCHOOL DISTRICT 1			
	45-400	1 PLEASANT HILL S	SCHOOL DISTRICT 1		
		45-4001-27101	Revenue	2020	\$1,710.41
				2019	\$1,406.19
				2018	\$1,205.43
				2017	\$963.82
				2016	\$488.59
				2015	\$361.25
				2014	\$4.23
				2013	\$10.64
				2012	\$0.05
				2011	\$11.85
				2010	\$11.83
				2009	\$11.31
				2008	\$12.28
				2004	\$0.26
				1998	\$0.75
				1997	\$12.41
		45-4001-27102	Interest Revenue	2020	\$223.28
				2019	\$255.80
				2018	\$347.34
				2017	\$396.29
				2016	\$268.33
				2015	\$248.57
				2014	\$3.20
				2013	\$9.24
				2012	\$0.05
				2011	\$13.01
				2010	\$14.30
				2009	\$14.94
				2008	\$17.73
				2004	\$0.49
				1998	\$0.00
				1997	\$33.16
		45-4001-27103	Refund Interest Revenue	2021	(\$15.98)
				Fund Total:	\$8,041.05

Page 1



#### Fund Revenue Distribution For Period

From 09-01-2021 To 09-30-2021

District	Fund	Account	Description	Year	Period Revenue
			District 1	Total:	\$8,041.05
			Totals by Year: 2	2021	(\$15.98)
			2	2020	\$1,933.69
			2	2019	\$1,661.99
			2	2018	\$1,552.77
			2	2017	\$1,360.11
			2	2016	\$756.92
			2	2015	\$609.82
			2	2014	\$7.43
			2	2013	\$19.88
			2	2012	\$0.10
			2	2011	\$24.86
				2010	\$26.13
			2	2009	\$26.25
				2008	\$30.01
				2004	\$0.75

1998

1997

\$0.75

\$45.57



#### Fund Revenue Distribution For Period

District Fund	Account	Description	Year	Period Revenue
SIUSLAW SCHO	OOL DISTRICT 97J			
45-409	7 SIUSLAW SCHOOL DIST	FRICT 97J		
	45-4097-27101	Revenue	2020	\$3,427.16
			2019	\$2,915.54
			2018	\$2,808.84
			2017	\$2,313.57
			2016	\$1,180.35
			2015	\$879.67
			2014	\$10.77
			2013	\$27.68
			2012	\$0.13
			2011	\$31.52
			2010	\$31.66
			2009	\$28.41
			2008	\$28.07
			2004	\$0.57
			1998	\$1.44
			1997	\$20.67
	45-4097-27102	Interest Revenue	2020	\$447.45
			2019	\$530.33
			2018	\$809.31
			2017	\$951.25
			2016	\$648.26
			2015	\$605.32
			2014	\$8.14
			2013	\$24.08
			2012	\$0.12
			2011	\$34.58
			2010	\$38.26
			2009	\$37.55
			2008	\$40.17
			2004	\$1.08
			1998	\$0.00
			1997	\$55.23
	45-4097-27103	Refund Interest Revenue	2021	(\$32.02)
			Fund Total:	\$17,905.16



### LANE COUNTY

#### Fund Revenue Distribution For Period

From 09-01-2021 To 09-30-2021

District Fund Description Year **Period Revenue** Account **District Total:** \$17,905.16 Totals by Year: 2021 (\$32.02)2020 \$3,874.61 2019 \$3,445.87 2018 \$3,618.15 2017 \$3,264.82 \$1,828.61 2016 2015 \$1,484.99 2014 \$18.91 2013 \$51.76 2012 \$0.25 2011 \$66.10 2010 \$69.92 2009 \$65.96 2008 \$68.24 2004 \$1.65

1998

1997

\$1.44

\$75.90



#### Fund Revenue Distribution For Period

District	Fund	Account	Description	Year	Period Revenue
SOUTH	LANE S	CHOOL DISTRICT 45J			
	45-404	5 SOUTH LANE SCHOOL	L DISTRICT 45J		
		45-4045-27101	Revenue	2020	\$3,969.45
				2019	\$3,185.64
				2018	\$2,744.25
				2017	\$2,254.24
				2016	\$1,201.51
				2015	\$805.58
				2014	\$9.77
				2013	\$25.81
				2012	\$0.11
				2011	\$28.58
				2010	\$27.78
				2009	\$25.19
				2008	\$27.72
				2004	\$0.56
				1998	\$1.30
				1997	\$18.69
		45-4045-27102	Interest Revenue	2020	\$518.24
				2019	\$579.45
				2018	\$790.69
				2017	\$926.87
				2016	\$659.87
				2015	\$554.34
				2014	\$7.39
				2013	\$22.45
				2012	\$0.11
				2011	\$31.37
				2010	\$33.57
				2009	\$33.29
				2008	\$39.96
				2004	\$1.07
				1998	\$0.00
				1997	\$49.94
		45-4045-27103	Refund Interest Revenue	2021	(\$37.09)
				Fund Total:	\$18,537.70



#### Fund Revenue Distribution For Period

From 09-01-2021 To 09-30-2021

District	Fund	Account	Description	Year	Period Revenue
				District Total:	\$18,537.70
				Totals by Year: 2021	(\$37.09)
				2020	\$4,487.69
				2019	\$3,765.09
				2018	\$3,534.94
				2017	\$3,181.11
				2016	\$1,861.38
				2015	\$1,359.92
				2014	\$17.16
				2013	\$48.26
				2012	\$0.22
				2011	\$59.95
				2010	\$61.35
				2009	\$58.48
				2008	\$67.68
				2004	\$1.63

1998

1997

\$1.30

\$68.63



#### Fund Revenue Distribution For Period

District	Fund	Account	Description	Year	Period Revenue
SPRING	FIELD S	CHOOL DISTRICT 19			
	45-401	9 SPRINGFIELD SCHOOL	DISTRICT 19		
		45-4019-27101	Revenue	2020	\$13,314.02
				2019	\$11,343.09
				2018	\$9,211.26
				2017	\$7,598.15
				2016	\$3,895.21
				2015	\$2,879.62
				2014	\$34.66
				2013	\$85.54
				2012	\$0.39
				2011	\$97.49
				2010	\$91.40
				2009	\$82.63
				2008	\$92.07
				2004	\$1.87
				1998	\$6.47
				1997	\$92.47
		45-4019-27102	Interest Revenue	2020	\$1,738.26
				2019	\$2,063.25
				2018	\$2,654.03
				2017	\$3,124.13
				2016	\$2,139.20
				2015	\$1,981.50
				2014	\$26.22
				2013	\$74.39
				2012	\$0.38
				2011	\$106.98
				2010	\$110.46
				2009	\$109.21
				2008	\$132.62
				2004	\$3.54
				1998	\$0.00
				1997	\$247.06
		45-4019-27103	Refund Interest Revenue	2021	(\$124.40)
				Fund Total:	\$63,213.17



### LANE COUNTY

#### Fund Revenue Distribution For Period

From 09-01-2021 To 09-30-2021

District Fund Description **Period Revenue** Account Year **District Total:** \$63,213.17 Totals by Year: 2021 (\$124.40) 2020 \$15,052.28 2019 \$13,406.34 2018 \$11,865.29 2017 \$10,722.28 \$6,034.41 2016 2015 \$4,861.12 2014 \$60.88 2013 \$159.93 2012 \$0.77 2011 \$204.47 2010 \$201.86 2009 \$191.84 2008 \$224.69 2004 \$5.41

1998

1997

\$6.47

\$339.53



# LANE COUNTY

#### Fund Revenue Distribution For Period

District	Fund	Account	Description		Year	Period Revenue
LANE C	OUNTY N	METROPOLITAN WW SER DISTICT				
	81-8101	LC METROPOLITAN WW SERVICE I	DISTRICT			
		81-8101-27101	Revenue		1998	\$0.74
					1997	\$12.55
		81-8101-27102	Interest Revenue		1998	\$0.00
					1997	\$21.69
				Fund	Total:	\$34.98
				District	Total:	\$34.98
				Totals by Year:	1998	\$0.74
					1997	\$34.24



#### Fund Revenue Distribution For Period

District	Fund	Account	Description		Year	Period Revenue
PORT OF	SIUSLA	AW				_
	75-0000	PORT OF SIUSLAW				
		75-0000-27101	Revenue		2020	\$128.27
					2019	\$109.39
					2018	\$88.82
					2017	\$72.81
					2016	\$37.54
					2015	\$28.20
					2014	\$0.33
					2013 2011	\$0.89 \$1.00
					2011	\$1.00 \$0.95
					2009	\$0.86
					2008	\$0.96
					2004	\$0.02
					1998	\$0.05
					1997	\$0.79
		75-0000-27102	Interest Revenue		2020	\$10.82
					2019	\$13.30
					2018	\$19.22
					2017	\$22.28
					2016	\$16.19
					2015	\$15.19
					2014	\$0.16
					2013	\$0.50
					2011	\$0.71
					2010 2009	\$0.75 \$0.73
					2009	\$0.73 \$0.89
					2004	\$0.02
					1998	\$0.00
					1997	\$1.36
		75-0000-27103	Refund Interest Revenue		2021	(\$1.20)
				Fund	Total:	\$571.80
				District	Total:	\$571.80
				Totals by Year:	2021	(\$1.20)
				•	2020	\$139.09
					2019	\$122.69
					2018	\$108.04
					2017	\$95.09
					2016	\$53.73
					2015	\$43.39
					2014	\$0.49
					2013	\$1.39
					2011	\$1.71
					2010	\$1.70
					2009	\$1.59
					2008	\$1.85
					2004	\$0.04
					1998	\$0.05
					1997	\$2.15



### Fund Revenue Distribution For Period

District	Fund	Account	Description	Year	Period Revenue
WESTE	RN LANE	AMBULANCE DISTRICT			
	65-000	0 WESTERN LANE AMBU	ULANCE DISTRICT		
		65-0000-27101	Revenue	2020	\$619.27
				2019	\$527.85
				2018	\$428.29
				2017	\$350.08
				2016	\$179.69
				2015	\$135.28
				2014	\$1.65
				2013	\$4.30
				2012	\$0.02
				2011	\$3.53
				2010	\$3.39
				2009	\$3.03
				2008	\$3.39
				2004	\$0.04
				1998	\$0.11
				1997	\$1.62
		65-0000-27102	Interest Revenue	2020	\$52.30
				2019	\$64.24
				2018	\$92.56
				2017	\$107.24
				2016	\$77.55
				2015	\$72.89
				2014	\$0.81
				2013	\$2.43
				2012	\$0.01
				2011	\$2.51
				2010	\$2.65
				2009	\$2.59
				2008	\$2.87
				2004	\$0.04
				1998	\$0.00
				1997	\$2.79
		65-0000-27103	Refund Interest Revenue	2021	(\$5.79)
				Fund Total:	\$2,739.23



# LANE COUNTY

#### Fund Revenue Distribution For Period

From 09-01-2021 To 09-30-2021

District	Fund	Account	Description	Year	Period Revenue
				District Total:	\$2,739.23
				Totals by Year: 2021	(\$5.79)
				2020	\$671.57
				2019	\$592.09
				2018	\$520.85
				2017	\$457.32
				2016	\$257.24
				2015	\$208.17
				2014	\$2.46
				2013	\$6.73
				2012	\$0.03
				2011	\$6.04
				2010	\$6.04
				2009	\$5.62
				2008	\$6.26
				2004	\$0.08

1998

1997

\$0.11

\$4.41



# LANE COUNTY

### Fund Revenue Distribution For Period

From 09-01-2021 To 09-30-2021

ONEGON	-		From 09-01-2021 10 09-30-2021			
District	Fund	Account	Description		Year	Period Revenue
DEARBO	ORN ISL	AND WATER CONTROL DIS	TRICT			
	68-9010	DEARBORN ISLAND WA	ATER CONTROL DISTRICT			
		68-9010-27101	Revenue		2020	\$1.86
					2019	\$1.68
					2018	\$1.39
					2017	\$1.20
					2016	\$0.95
					2015	\$0.72
					2014	\$0.01
					2013	\$0.02
					2011	\$0.04
		68-9010-27102	Interest Revenue		2020	\$0.15
					2019	\$0.18
					2018	\$0.27
					2017	\$0.32
					2016	\$0.40
					2015	\$0.42
					2013	\$0.01
					2011	\$0.03
		68-9010-27103	Refund Interest Revenue		2021	(\$0.02)
				Fund	d Total:	\$9.63
				Distric	t Total:	\$9.63
				Totals by Year:	2021	(\$0.02)
					2020	\$2.01
					2019	\$1.86
					2018	\$1.66
					2017	\$1.52
					2016	\$1.35
					2015	\$1.14
					2014	\$0.01
					2013	\$0.03
					_0.0	Ψ0.00

\$0.07

2011



#### Fund Revenue Distribution For Period

From 09-01-2021 To 09-30-2021

District	Fund	Account	Description		Year	Period Revenue
DEXTER	SANITA	RY DISTRICT				
	74-0000	DEXTER SANITARY DISTRICT				
		74-0000-27101	Revenue		2020	\$4.93
					2019	\$4.52
					2018	\$3.19
					2015	\$0.88
					2014	\$0.02
					2013	\$0.04
					2011	\$0.03
					2010	\$0.03
					2009	\$0.03
					2008	\$0.03
					1997	\$0.01
		74-0000-27102	Interest Revenue		2020	\$0.42
					2019	\$0.52
					2018	\$0.64
					2015	\$0.49
					2014	\$0.01
					2013	\$0.02
					2011	\$0.02
					2010	\$0.02
					2009	\$0.03
					2008	\$0.04
					1997	\$0.02
		74-0000-27103	Refund Interest Revenue		2021	(\$0.05)
				Fund	d Total:	\$15.89
				Distric	t Total:	\$15.89
				Totals by Year:	2021	(\$0.05)
					2020	\$5.35
					2019	\$5.04
					2018	\$3.83
					2015	\$1.37
					2014	\$0.03
					2013	\$0.06
					2011	\$0.05
					2010	\$0.05
					2009	\$0.06
					2009	\$0.08
					2000	φυ.υ <i>1</i>

1997

\$0.03



# LANE COUNTY

#### Fund Revenue Distribution For Period

FERTILE DISTRICT IMPROVEMENT   68-6830-27101   Revenue   2020   2019   2018   2017   2016   2015   2015   2015   2011   2010	evenue
68-6830-27101 Revenue 2020 2018 2017 2016 2017 2016 2015 2013 2011 2010 2009 2008 1997 68-6830-27102 Interest Revenue 2020 2018 2017 2016 2019 2018 2017 2016 2017 2016 2017 2016 2017 2016 2017 2016 2017 2016 2017 2016 2017 2016 2015 1997 68-6830-27103 Refund Interest Revenue 2021  Fund Total:    Totals by Year: 2021 2020 2019 2018 2018 2017	
2019   2018   2017   2016   2016   2015   2013   2011   2010   2010   2010   2010   2009   2008   1997   2018   2017   2016   2019   2018   2017   2016   2015   2016   2015   2016   2015   2016   2015   2016   2015   2016   2015   2016   2015   2016   2015   2016   2015   2016   2019   2018   2018   2017   2018   2018   2017   2018   2018   2017   2018   2017   2018   2017   2018   2017   2018   2017   2018   2017   2018   2017   2018   2017   2018   2017   2018   2017   2018   2017   2018   2017   2018   2017   2018   2017   2018   2017   2018   2017   2018   2017   2018   2017   2018   2018   2017   2018   2017   2018   2017   2018   2017   2018   2017   2018   2017   2018   2017   2018   2017   2018   2017   2018   2017   2018   2017   2018   2017   2018   2017   2018   2017   2018   2017   2018   2017   2018   2017   2018   2017   2018   2017   2018   2018   2017   2018   2017   2018   2017   2018   2017   2018   2017   2018   2017   2018   2017   2018   2017   2018   2017   2018   2017   2018   2018   2017   2018   2018   2017   2018   2018   2017   2018   2018   2018   2017   2018   2018   2017   2018   2018   2017   2018   2018   2018   2017   2018   2018   2018   2017   2018   2018   2017   2018   2018   2017   2018   2018   2017   2018   2018   2018   2018   2018   2018   2018   2018   2018   2017   2018	
2018 2017 2016 2015 2013 2011 2010 2009 2008 2008 1997 68-6830-27102 Interest Revenue 2020 2019 2018 2017 2016 2015 1997 68-6830-27103 Refund Interest Revenue 2021  Fund Total:  District Total:  Totals by Year: 2021 2019 2019 2019 2019 2019 2019 2019	\$0.55
2017   2016   2015   2015   2013   2011   2010   2009   2009   2008   1997   2018   2019   2019   2018   2017   2016   2015   2016   2015   2016   2015   2016   2015   2016   2015   2016   2015   2016   2015   2016   2015   2016   2015   2016   2015   2016   2015   2016   2015   2016   2016   2015   2016   2018   2017   2018   2018   2017   2018   2018   2017   2018   2017   2018   2017   2018   2017   2018   2017   2018   2017   2018   2017   2018   2018   2017   2018   2017   2018   2018   2017   2018   2018   2017   2018   2018   2018   2017   2018	\$0.52
2016   2015   2013   2011   2010   2009   2008   1997   68-6830-27102   Interest Revenue   2020   2018   2017   2016   2015   1997   68-6830-27103   Refund Interest Revenue   2021   Fund Total:   District Total:	\$0.43
2015 2013 2011 2010 2009 2008 1997 68-6830-27102 Interest Revenue 2020 2018 2017 2016 2015 1997 68-6830-27103 Refund Interest Revenue 2021  Fund Total:  District Total:  Totals by Year: 2021 2020 2019 2018 2018 2017	\$0.38
2013 2011 2010 2009 2008 1997 68-6830-27102 Interest Revenue 2020 2019 2018 2017 2016 2015 1997 68-6830-27103 Refund Interest Revenue 2021  Fund Total:  District Total:  Totals by Year: 2021 2019 2018 2018 2017	\$0.20
2011   2010   2009   2008   1997   68-6830-27102   Interest Revenue   2020   2018   2017   2016   2015   1997   68-6830-27103   Refund Interest Revenue   2021	\$0.16
2010 2009 2008 2008 1997 68-6830-27102 Interest Revenue 2020 2019 2018 2017 2016 2015 1997 68-6830-27103 Refund Interest Revenue 2021  Fund Total:  District Total:  Totals by Year: 2021 2019 2018 2019 2019 2018 2017	\$0.01
2009   2008   1997	\$0.01
2008   1997	\$0.01
68-6830-27102 Interest Revenue 2020 2019 2018 2017 2016 2015 1997 68-6830-27103 Refund Interest Revenue 2021  Fund Total:  District Total:  Totals by Year: 2021 2020 2019 2018 2017	\$0.01
68-6830-27102 Interest Revenue 2020 2019 2018 2017 2016 2015 1997 68-6830-27103 Refund Interest Revenue 2021  Fund Total:  District Total:  Totals by Year: 2021 2020 2019 2018 2018 2017	\$0.01
2019   2018   2017   2016   2015   1997     2016   2015   1997     2016   2015   1997     2016   2015     2016   2015     2016   2016     2016     2016     2016     2016     2016     2016     2016   2016   2018   2017   2018   2017   2017   2018   2018   2017   2018   2017   2018   2017   2018   2017   2018   2018   2017   2018   2018   2017   2018	\$0.01
2018 2017 2016 2015 1997 68-6830-27103 Refund Interest Revenue 2021  Fund Total:  District Total:  2018 2017 2016 2015 1997 2021 2020 2019 2018 2017	\$0.02
2017 2016 2015 1997 68-6830-27103 Refund Interest Revenue 2021  Fund Total:  District Total:  Totals by Year: 2021 2020 2019 2018 2017	\$0.03
2016 2015 1997 68-6830-27103 Refund Interest Revenue 2021  Fund Total:  District Total:  Totals by Year: 2021 2020 2019 2018 2017	\$0.04
2015 1997 68-6830-27103 Refund Interest Revenue 2021  Fund Total:  District Total:  Totals by Year: 2021 2020 2019 2018 2017	\$0.07
1997   2021	\$0.05
68-6830-27103 Refund Interest Revenue 2021  Fund Total:  District Total:  Totals by Year: 2021 2020 2019 2018 2017	\$0.05
Fund Total:  District Total:  Totals by Year: 2021 2020 2019 2018 2017	\$0.01
District Total:  Totals by Year: 2021 2020 2019 2018 2017	(\$0.01)
Totals by Year: 2021 2020 2019 2018 2017	\$2.56
2020 2019 2018 2017	\$2.56
2019 2018 2017	(\$0.01)
2018 2017	\$0.57
2017	\$0.55
	\$0.47
2016	\$0.45
20.0	\$0.25
2015	\$0.21
2013	\$0.01
2011	\$0.01
2010	\$0.01
2009	\$0.01
2008	\$0.01
1997	\$0.02



### Fund Revenue Distribution For Period

CMESCH			From 09-01-2021 To 09-30-2021		
District		Account	Description	Yea	r Period Revenue
M S PAR		MUNITY RELATIONS PROG			
	57-0000				
		57-0000-27101	Revenue	2020	
				2019	
				2018	
				201	
				2010	
				2019	
				2014	
				201:	
				201	
				2010 2009	
				200	
				200	
				1998	
				199	
		57-0000-27102	Interest Revenue	202	
		37-0000-27 102	interest Nevenue	201	
				2013	
				201	
				2010	
				201	
				2014	
				201:	
				201	
				2010	
				2009	
				200	
				200	
				199	
		57-0000-27103	Refund Interest Revenue	202	
				Fund Tota	sl: \$84.40
				District Tota	<b>il:</b> \$84.40
				Totals by Year: 202	1 (\$0.17)
				2020	
				2019	
				2018	
				201	
				201	
				2019	
				2014	
				2013	
				201	
				2010	
				2009	
				2008	
				2004	
				1998	
				199	7 \$0.51



#### Fund Revenue Distribution For Period

District	Fund	Account	Description	Year	Period Revenue
COBURG	G URBAN	I RENEWAL DISTRICT			
	50-5006	COBURG URBAN RENEWAL	_ AGENCY		
		50-5006-27101	Revenue	2020	\$151.91
				2019	\$131.55
				2018	\$110.12
				2017	\$87.90
				2016	\$44.16
				2015	\$24.41
				2014	\$0.37
				2013	\$0.69
				2011	\$1.24
				2010	\$1.22
				2009	\$1.22
				2008	\$1.45
				2004	\$0.03
		50-5006-27102	Interest Revenue	2020	\$12.84
				2019	\$15.99
				2018	\$23.81
				2017	\$26.92
				2016	\$19.07
				2015	\$13.15
				2014	\$0.18
				2013	\$0.39
				2011	\$0.89
				2010	\$0.95
				2009	\$1.04
				2008	\$1.35
				2004	\$0.04
		50-5006-27103	Refund Interest Revenue	2021	(\$1.42)
				Fund Total:	\$671.47
				District Total:	\$671.47
				Totals by Year: 2021	(\$1.42)
				2020	\$164.75
				2019	\$147.54
				2018	\$133.93
				2017	\$114.82
				2016	\$63.23
				2015	\$37.56
				2014	\$0.55
				2013	\$1.08
				2011	\$2.13
				2010	\$2.17
				2010	\$2.17
				2008	\$2.80
				2004	\$0.07



### Fund Revenue Distribution For Period

District	Fund	Account	Description	Year	Period Revenue
CRESW	ELL URE	AN RENEWAL DISTRICT			
	50-5160	CRESWELL URBAN RENEWAL			
		50-5160-27101	Revenue	2020	\$6.95
		50-5160-27102	Interest Revenue	2020	\$0.58
		50-5160-27103	Refund Interest Revenue	2021	(\$0.07)
				Fund Total	\$7.46
				District Total	\$7.46
				Totals by Year: 2021	(\$0.07)
				2020	\$7.53



### Fund Revenue Distribution For Period

District	Fund	Account	Description	Year	Period Revenue
EUGEN	E URBAN	N RENEWAL DOWNTOWN			
	50-503	1 EUGENE URBAN RENE	WAL DOWNTOWN		
		50-5031-27101	Revenue	2020	\$972.59
				2019	\$820.41
				2018	\$707.87
				2017	\$521.56
				2016	\$275.24
				2015	\$202.20
				2014	\$2.41
				2013	\$6.17
				2012	\$0.03
				2011	\$7.28
				2010	\$6.85
				2009	\$6.07
				2008	\$7.25
				2004	\$0.21
				1998	\$0.61
				1997	\$9.78
		50-5031-27102	Interest Revenue	2020	\$82.15
				2019	\$99.90
				2018	\$153.02
				2017	\$159.81
				2016	\$118.84
				2015	\$108.95
				2014	\$1.17
				2013	\$3.46
				2012	\$0.02
				2011	\$5.17
				2010	\$5.36
				2009	\$5.19
				2008	\$6.92
				2004	\$0.26
				1998	\$0.00
				1997	\$16.90
		50-5031-27103	Refund Interest Revenue	2021	(\$9.09)
				Fund Total:	\$4,304.56



## LANE COUNTY

### Fund Revenue Distribution For Period

From 09-01-2021 To 09-30-2021

istrict	Fund	Account	Description	Year	Period Revenue
			District	Total:	\$4,304.56
			Totals by Year:	2021	(\$9.09)
				2020	\$1,054.74
				2019	\$920.31
				2018	\$860.89
				2017	\$681.37
				2016	\$394.08
				2015	\$311.15
				2014	\$3.58
				2013	\$9.63
				2012	\$0.05
				2011	\$12.45
				2010	\$12.21
				2009	\$11.26
				2008	\$14.17
				2004	\$0.47
					* -

1998

1997

\$0.61

\$26.68



### Fund Revenue Distribution For Period

District	Fund	Account	Description	Year	Period Revenue
EUGEN	E URBAN	RENEWAL RIVERFRONT			
	50-503	3 EUGENE URBAN RENE	WAL RIVERFRONT		
		50-5033-27101	Revenue	2020	\$1,155.86
				2019	\$889.99
				2018	\$656.53
				2017	\$533.64
				2016	\$256.67
				2015	\$152.16
				2014	\$1.59
				2013	\$4.06
				2012	\$0.01
				2011	\$3.35
				2010	\$3.03
				2009	\$2.61
				2008	\$2.67
				2004	\$0.05
				1998	\$0.18
				1997	\$2.64
		50-5033-27102	Interest Revenue	2020	\$97.64
				2019	\$108.36
				2018	\$141.97
				2017	\$163.50
				2016	\$110.81
				2015	\$82.01
				2014	\$0.77
				2013	\$2.29
				2012	\$0.01
				2011	\$2.38
				2010	\$2.37
				2009	\$2.23
				2008	\$2.46
				2004	\$0.07
				1998	\$0.00
				1997	\$4.57
		50-5033-27103	Refund Interest Revenue	2021	(\$10.80)
				Fund Total:	\$4,375.68



## LANE COUNTY

### Fund Revenue Distribution For Period

From 09-01-2021 To 09-30-2021

District Fund Description Year **Period Revenue** Account **District Total:** \$4,375.68 Totals by Year: 2021 (\$10.80)2020 \$1,253.50 2019 \$998.35 2018 \$798.50 2017 \$697.14 2016 \$367.48 2015 \$234.17 2014 \$2.36 2013 \$6.35 2012 \$0.02 2011 \$5.73 2010 \$5.40 2009 \$4.84 2008 \$5.13 2004 \$0.12

1998

1997

\$0.18

\$7.21



# LANE COUNTY

### Fund Revenue Distribution For Period

District	Fund	Account	Description		Year	Period Revenue
EUGENE	URBAN	RENEWAL SL DOWNTOWN				
	50-5032	EUGENE URBAN RENEWAL SPECIA	L LEVY - DOWNTOWN			
		50-5032-27101	Revenue		1998	\$0.59
					1997	\$8.42
		50-5032-27102	Interest Revenue		1998	\$0.00
					1997	\$14.56
				Fund	Total:	\$23.57
				District	Total:	\$23.57
			-	Totals by Year:	1998	\$0.59
					1997	\$22.98



### Fund Revenue Distribution For Period

District Fund	Account	Description	Year	Period Revenue
EUGENE URBAN	N RENEWAL SL RIVERFRONT			
50-503	4 EUGENE URBAN RENEWAL SPEC	IAL LEVY - RIVERFRONT		
	50-5034-27101	Revenue	1997	\$2.25
	50-5034-27102	Interest Revenue	1997	\$3.88
			Fund Total:	\$6.13
			District Total:	\$6.13
			Totals by Year: 1997	\$6.13



### Fund Revenue Distribution For Period

District Fund	l Account	Description	Year	Period Revenue
SPRINGFIELD	ECONOMIC DEVELOPMENT	AGENCY		
50-50	56 SPRINGFIELD DOWNTO	WN URBAN RENEWAL		
	50-5056-27101	Revenue	2020	\$317.43
			2019	\$259.77
			2018	\$213.74
			2017	\$124.81
			2016	\$49.24
			2015	\$33.86
			2014	\$0.51
			2013	\$0.88
			2011	\$0.67
			2010	\$0.67
			2009	\$0.78
			2008	\$0.57
	50-5056-27102	Interest Revenue	2020	\$26.82
			2019	\$31.66
			2018	\$46.22
			2017	\$38.23
			2016	\$21.23
			2015	\$18.23
			2014	\$0.25
			2013	\$0.49
			2011	\$0.48
			2010	\$0.52
			2009	\$0.66
			2008	\$0.36
	50-5056-27103	Refund Interest Revenue	2021	(\$2.97)
			Fund Total:	\$1,185.11
50-50				
	50-5057-27101	Revenue	2020	\$401.96
			2019	\$331.60
			2018	\$286.39
			2017	\$213.20
			2016	\$114.36
			2015	\$83.86
			2014	\$1.01
			2013	\$2.37
			2012	\$0.01
			2011	\$1.09
			2010	\$1.02
			2009	\$1.00
	50 5057 07400	1	2008	\$1.38
	50-5057-27102	Interest Revenue	2020	\$33.94
			2019	\$40.34
			2018	\$61.90
			2017	\$65.35
			2016	\$49.37
			2015	\$45.18
			2014	\$0.49
			2013	\$1.34
			2012	\$0.01
			2011	\$0.78
			2010	\$0.79



# LANE COUNTY

### Fund Revenue Distribution For Period

From 09-01-2021 To 09-30-2021

District	Fund	Account	Description		Year	Period Revenue
		50-5057-27102	Interest Revenue		2009	\$0.86
					2008	\$1.30
		50-5057-27103	Refund Interest Revenue		2021	(\$3.76)
				Fund	Total:	\$1,737.14
				District	Total:	\$2,922.25
				Totals by Year:	2021	(\$6.73)
					2020	\$780.15
					2019	\$663.37
					2018	\$608.25
					2017	\$441.59
					2016	\$234.20
					2015	\$181.13
					2014	\$2.26
					2013	\$5.08
					2012	\$0.02
					2011	\$3.02
					2010	\$3.00
					2009	\$3.30

2008

\$3.61



### Fund Revenue Distribution For Period

2020       \$230.86         2019       \$201.23         2018       \$175.58         2017       \$136.97         2016       \$65.89         2015       \$49.83         2014       \$0.56         2013       \$1.48         2011       \$1.87         2010       \$1.75         2009       \$1.58	District	Fund	Account	Description		Year	Period Revenue
50-5043-27101 Revenue 2020 \$212.87 2019 \$1793.8 2018 \$144.39 2017 \$104.84 2016 \$46.65 2015 \$32.29 2014 \$0.38 2013 \$0.955 2011 \$1.09 2019 \$21.84 2013 \$0.955 2011 \$1.09 2019 \$0.85 2011 \$1.09 2010 \$0.98 2009 \$0.85 2010 \$0.98 2009 \$0.85 2010 \$0.98 2010 \$0.98 2010 \$0.98 2010 \$0.98 2010 \$0.98 2011 \$1.09 2011 \$1.09 2018 \$31.19 2017 \$32.13 2016 \$19.84 2015 \$17.74 2016 \$19.84 2015 \$17.74 2016 \$19.84 2017 \$0.21 2019 \$0.77 2019 \$0.77 2019 \$0.77 2010 \$0.77 20	URBAN	RENEWA	AL AGENCY OF CITY OF FLORENCE				
1998   \$179.39   \$179.39   \$2018   \$144.39   \$2017   \$104.40   \$2016   \$46.05   \$32.39   \$2014   \$0.38   \$2017   \$104.40   \$2016   \$342.39   \$2011   \$1.09   \$2011   \$1.09   \$2011   \$1.09   \$2010   \$0.98   \$2009   \$0.85		50-5043	FLORENCE URBAN RENEWAL				
1998   \$179.39   \$179.39   \$2018   \$144.39   \$2017   \$104.40   \$2016   \$46.05   \$32.39   \$2014   \$0.38   \$2017   \$104.40   \$2016   \$342.39   \$2011   \$1.09   \$2011   \$1.09   \$2011   \$1.09   \$2010   \$0.98   \$2009   \$0.85			50-5043-27101	Revenue		2020	\$212.87
2017   \$104.84   2016   \$46.05   \$32.39   2014   \$3.38   2014   \$3.38   2011   \$1.09   2010   \$0.98   2009   \$0.85   2008   \$0.72   2009   \$0.85   2008   \$0.72   2018   \$31.19   2016   \$1.99   221.84   2018   \$31.19   2016   \$19.84   2016   \$19.84   2016   \$19.84   2016   \$19.84   2016   \$19.84   2016   \$19.84   2016   \$19.84   2016   \$19.84   2016   \$19.84   2016   \$19.84   2016   \$19.84   2016   \$10.85   2016   \$10.85   2016   \$10.85   2010   \$0.77   2009   \$0.73   2010   \$0.77   2009   \$0.73   2010   \$0.77   2009   \$0.73   2010   \$0.77   2009   \$0.73   2010   \$0.77   2009   \$0.73   2010   \$0.77   2009   \$0.73   2010   \$0.77   2009   \$0.73   2010   \$0.77   2009   \$0.73   2010   \$0.77   2009   \$0.77						2019	\$179.39
2016   \$46.05						2018	\$144.39
2015   \$32.29   2014   \$0.38   2013   \$0.95   2011   \$1.09   2010   \$0.85   2009   \$0.85   2009   \$0.85   2009   \$0.85   2009   \$0.85   2009   \$0.85   2009   \$0.85   2009   \$0.85   2009   \$0.85   2009   \$0.85   2009   \$0.85   2009   \$0.85   2009   \$0.85   2009   \$0.85   2009   \$0.85   2019   \$21.84   \$0.18   \$0.18   \$0.16   \$0.17   \$0.18   \$0.18   \$0.18   \$0.18   \$0.18   \$0.18   \$0.11   \$0.78   \$0.11   \$0.78   \$0.11   \$0.78   \$0.11   \$0.78   \$0.57   \$0.50   \$0.73   \$0.50						2017	\$104.84
2014   \$0.38   \$0.95   \$0.91   \$0.95   \$0.91   \$0.98   \$0.95						2016	
2013   \$0.95							
Section   Sect							
Substitute							
Solidian							
\$0.50 \$0.5043-27102 Interest Revenue 2008 \$0.72 \$17.99 \$21.84 \$2018 \$31.19 \$2017 \$32.13 \$2016 \$19.84 \$2015 \$17.44 \$2014 \$2018 \$2019 \$21.44 \$2018 \$2010							
Solidition							
\$2019 \$21.84 \$31.19 \$2017 \$32.13 \$2016 \$19.84 \$2015 \$17.44 \$2014 \$2014 \$2015 \$2017 \$2013 \$2013 \$2016 \$2019 \$2017 \$2019 \$2010 \$31.75 \$2010				· <u>-</u>			
2018   \$31.19   2017   \$32.13   2016   \$19.84   2015   \$17.44   2014   \$0.18   2013   \$0.53   2011   \$0.77   2009   \$0.73   2009   \$0.73   2008   \$0.59   2016   \$866.90   \$1.58   \$2014   \$0.24   \$0.24   \$0.25   \$1.25   \$			50-5043-27102	Interest Revenue			
2017   \$32.13   2016   \$19.84   2015   \$17.44   2014   \$0.18   2013   \$0.53   2011   \$0.78   2010   \$0.77   2009   \$0.73   2008   \$0.57   2009   \$0.73   2008   \$0.57   2009   \$0.73   2008   \$0.57   2009   \$0.73   2008   \$0.57   2009   \$0.73   2008   \$0.57   2009   \$0.73   2008   \$0.57   2009   \$0.73   2008   \$0.57   2009   \$0.73   2008   \$0.57   2009   \$0.73   2008   \$0.57   2016   \$866.90   \$0.57   2016   \$0.50   2019   \$0.73   2018   \$0.73   2018   \$0.75   2016   \$0.56   2013   \$0.56   2013   \$0.56   2013   \$0.56   2013   \$0.56   2013   \$0.56   2013   \$0.56   2013   \$0.56   2013   \$0.56   2011   \$0.56   2011   \$0.56   2011   \$0.56   2011   \$0.56   2011   \$0.56   2011   \$0.57   2010							
Section   Sect							
Second							
Control of the cont							
2013   \$0.53   2011   \$0.78   2010   \$0.77   2009   \$0.73   2008   \$0.57   2008   \$0.57   2009   \$0.73   2008   \$0.57   2009   \$0.73   2008   \$0.57   2008   \$0.57   2009   \$0.73   2008   \$0.57   2008   \$0.57   2008   \$0.57   2008   \$0.57   2008   \$0.57   2008   \$0.57   2008   \$0.57   2008   \$0.57   2008   \$0.57   2009   \$0.57   2008   \$0.57   2008   \$0.57   2008   \$0.57   2008   \$0.57   2008   \$0.57   2008   \$0.57   2008   \$0.57   2009   \$0.58   2009							
2011   \$0.78   2010   \$0.77   2009   \$0.73   2008   \$0.57   2009   \$0.73   2008   \$0.57   2009   \$0.73   2008   \$0.57   2009   \$0.73   2008   \$0.57   \$0.50							
2010   \$0.77							
\$0.50 (\$1.99)\$ \$0.57 (\$1.99)\$ \$1.00 (\$1.99)\$  Fund Total:  District Total:  \$866.90  Totals by Year: 2021 (\$1.99)  2020 \$230.86 2019 \$201.23 2018 \$175.58 2017 \$136.97 2016 \$65.89 2017 \$136.97 2016 \$65.89 2017 \$136.97 2016 \$65.89 2017 \$136.97 2016 \$65.89 2017 \$136.97 2016 \$65.89 2017 \$136.97 2016 \$65.89 2011 \$1.87 2011 \$1.87 2011 \$1.87 2010 \$1.75							
So-5043-27103   Refund Interest Revenue   So-57   (\$1.99)							
So-5043-27103   Refund Interest Revenue   2021   (\$1.99)							
Fund Total: \$866.90  District Total: \$866.90  Totals by Year: 2021 (\$1.99) 2020 \$230.86 2019 \$201.23 2018 \$175.58 2017 \$136.97 2016 \$65.89 2015 \$49.83 2014 \$0.56 2013 \$1.48 2011 \$1.87 2010 \$1.75 2009 \$1.58			50-5043-27103	Refund Interest Revenue			
District Total:       \$866.90         Totals by Year:       2021       (\$1.99)         2020       \$230.86         2019       \$201.23         2018       \$175.58         2017       \$136.97         2016       \$65.89         2015       \$49.83         2014       \$0.56         2013       \$1.48         2011       \$1.87         2010       \$1.75         2009       \$1.58			30 3043 27 103	reduit interest revenue	F.···	_	<del></del>
Totals by Year: 2021 (\$1.99) 2020 \$230.86 2019 \$201.23 2018 \$175.58 2017 \$136.97 2016 \$65.89 2015 \$49.83 2014 \$0.56 2013 \$1.48 2011 \$1.87 2010 \$1.75 2009 \$1.58						_	
2020 \$230.86 2019 \$201.23 2018 \$175.58 2017 \$136.97 2016 \$65.89 2015 \$49.83 2014 \$0.56 2013 \$1.48 2011 \$1.87 2010 \$1.75 2009 \$1.58					Distric	t Total:	\$866.90
2019       \$201.23         2018       \$175.58         2017       \$136.97         2016       \$65.89         2015       \$49.83         2014       \$0.56         2013       \$1.48         2011       \$1.87         2010       \$1.75         2009       \$1.58					Totals by Year:		(\$1.99)
2018       \$175.58         2017       \$136.97         2016       \$65.89         2015       \$49.83         2014       \$0.56         2013       \$1.48         2011       \$1.87         2010       \$1.75         2009       \$1.58						2020	\$230.86
2017       \$136.97         2016       \$65.89         2015       \$49.83         2014       \$0.56         2013       \$1.48         2011       \$1.87         2010       \$1.75         2009       \$1.58						2019	\$201.23
2016 \$65.89 2015 \$49.83 2014 \$0.56 2013 \$1.48 2011 \$1.87 2010 \$1.75 2009 \$1.58						2018	\$175.58
2015 \$49.83 2014 \$0.56 2013 \$1.48 2011 \$1.87 2010 \$1.75 2009 \$1.58						2017	\$136.97
2014 \$0.56 2013 \$1.48 2011 \$1.87 2010 \$1.75 2009 \$1.58						2016	\$65.89
2013 \$1.48 2011 \$1.87 2010 \$1.75 2009 \$1.58						2015	\$49.83
2013 \$1.48 2011 \$1.87 2010 \$1.75 2009 \$1.58						2014	
2011 \$1.87 2010 \$1.75 2009 \$1.58							
2010 \$1.75 2009 \$1.58							
2009 \$1.58							
2008 \$1.29							



## Fund Revenue Distribution For Period

District	Fund	Account	Description	Year	Period Revenue
VENETA	URBAN	RENEWAL AGENCY			
	50-506 <sup>-</sup>	1 VENETA URBAN RENE	WAL AGENCY		
		50-5061-27101	Revenue	2020	\$300.45
				2019	\$254.15
				2018	\$201.75
				2017	\$160.71
				2016	\$84.18
				2015	\$67.21
				2014	\$0.88
				2013	\$2.16
				2012	\$0.01
				2011	\$2.48
				2010	\$2.36
				2009	\$2.22
				2008	\$2.41
				2004	\$0.04
				1998	\$0.13
				1997	\$1.50
		50-5061-27102	Interest Revenue	2020	\$25.39
				2019	\$30.95
				2018	\$43.63
				2017	\$49.25
				2016	\$36.33
				2015	\$36.19
				2014	\$0.44
				2013	\$1.21
				2012	\$0.01
				2011	\$1.77
				2010	\$1.85
				2009	\$1.90
				2008	\$2.19
				2004	\$0.05
				1998	\$0.00
				1997	\$2.59
		50-5061-27103	Refund Interest Revenue	2021	(\$2.81)
				Fund Total:	\$1,313.58



## LANE COUNTY

#### Fund Revenue Distribution For Period

From 09-01-2021 To 09-30-2021

District Fund Description Year **Period Revenue** Account **District Total:** \$1,313.58 Totals by Year: 2021 (\$2.81)2020 \$325.84 2019 \$285.10 2018 \$245.38 2017 \$209.96 2016 \$120.51 2015 \$103.40 2014 \$1.32 2013 \$3.37 2012 \$0.02 2011 \$4.25 2010 \$4.21 2009 \$4.12 2008 \$4.60 2004 \$0.09

1998

1997

\$0.13

\$4.09



# LANE COUNTY

### Fund Revenue Distribution For Period

District	Fund	Account	Description		Year	Period Revenue
CRESWI	ELL WAT	ER CONTROL DISTRICT				_
	67-6707	CRESWELL WATER CONTROL DIST	RICT			
		67-6707-27101	Revenue		2020	\$1.34
					2019	\$1.16
					2018	\$0.23
					2017	\$0.19
					2016	\$0.12
					2015	\$0.08
					2008	\$0.01
					1997	\$0.01
		67-6707-27102	Interest Revenue		2020	\$0.10
					2019	\$0.11
					2018	\$0.01
					2017	\$0.03
					2016	\$0.02
					2015	\$0.02
					2008	\$0.01
					1997	\$0.01
		67-6707-27103	Refund Interest Revenue		2021	(\$0.01)
				Fund	l Total:	\$3.44
				Distric	t Total:	\$3.44
				Totals by Year:	2021	(\$0.01)
					2020	\$1.44
					2019	\$1.27
					2018	\$0.24
					2017	\$0.22
					2016	\$0.14
					2015	\$0.10
					2008	\$0.02
					1997	\$0.02



### Fund Revenue Distribution For Period

District	Fund	Account	Description		Year	Period Revenue
JUNCTIO	ON CITY	WATER CONTROL-SP	ECIAL			
	68-6836	JUNCTION CITY W	ATER CONTROL - SPECIAL DISTRICT			
		68-6836-27101	Revenue		2020	\$13.61
					2019	\$11.99
					2018	\$10.64
					2017	\$8.63
					2016	\$4.45
					2015	\$3.45
					2014	\$0.03
					2013	\$0.07
					2011	\$0.06
					2010	\$0.08
					2009	\$0.08
		00 0000 07400	Laterant Davis		2008	\$0.10
		68-6836-27102	Interest Revenue		2020	\$1.12
					2019	\$1.46
					2018	\$2.32
					2017	\$2.64 \$1.94
					2016 2015	\$1.94 \$1.87
					2013	\$0.01
					2013	\$0.04
					2013	\$0.04
					2010	\$0.06
					2009	\$0.07
					2008	\$0.09
		68-6836-27103	Refund Interest Revenue		2021	(\$0.13)
				Fund	d Total:	\$64.72
					t Total:	\$64.72
				Totals by Year:	2021	(\$0.13)
					2020	\$14.73
					2019	\$13.45
					2018	\$12.96
					2017	\$11.27
					2016	\$6.39
					2015	\$5.32
					2014	\$0.04
					2013	\$0.11
					2013	\$0.10
					2010	\$0.14
					2010	\$0.14 \$0.15
					2008	\$0.19



## Fund Revenue Distribution For Period

District	Fund	Account	Description	Y	ear	Period Revenue
RIVER F		ATER CONTROL S				_
	68-6845		VATER CONTROL SUBDISTRICT 1			
		68-6845-27101	Revenue		020	\$5.33
					019	\$4.51
					018	\$3.70
					017	\$3.11
					016	\$1.57
					015	\$1.20
					014	\$0.01
					013	\$0.03
					011	\$0.04
					010	\$0.04
					009	\$0.03 \$0.04
					008 997	\$0.04 \$0.03
		68-6845-27102	Interest Revenue		99 <i>1</i> 020	\$0.03 \$0.45
		00-0043-27 102	interest Nevertue		019	\$0.43 \$0.52
					018	\$0.76
					017	\$0.70
					016	\$0.69
					015	\$0.64
					014	\$0.01
					013	\$0.02
					011	\$0.03
					010	\$0.03
					009	\$0.03
					800	\$0.03
					997	\$0.06
		68-6845-27103	Refund Interest Revenue	20	021	(\$0.05)
				Fund To	otal:	\$23.78
				District To	otal:	\$23.78
				Totals by Year: 20	021	(\$0.05)
					020	\$5.78
					019	\$5.03
					018	\$4.46
					017	\$4.03
					016	\$2.26
					015	\$1.84
					014	\$0.02
					013	\$0.05
					011	\$0.07
					010	\$0.07
					009	\$0.06
					800	\$0.07
				19	997	\$0.09



### Fund Revenue Distribution For Period

District	Fund	Account	Description	,	Year	Period Revenue
BLUE RI	VER WA	TER DISTRICT				
	67-6705	BLUE RIVER WATER DISTRICT				
		67-6705-27101	Revenue	2	2020	\$8.73
				2	2019	\$7.50
				2	2018	\$6.32
				2	2017	\$4.82
				2	2016	\$2.47
				2	2015	\$1.86
					2014	\$0.02
					2013	\$0.05
					2011	\$0.06
					2010	\$0.06
					2009	\$0.05
					2008	\$0.06
					1997	\$0.06
		67-6705-27102	Interest Revenue		2020	\$0.76
					2019	\$0.93
					2018	\$1.35
					2017	\$1.50
					2016	\$1.08
					2015	\$1.01
					2014	\$0.01
					2013	\$0.03
					2011	\$0.04
					2010	\$0.05
					2009	\$0.05
					2008	\$0.06
		07.0705.07400	Defined leterant Davis		1997	\$0.10
		67-6705-27103	Refund Interest Revenue		2021	(\$0.08)
				Fund <sup>1</sup>	Total:	\$38.95
				District 1	Total:	\$38.95
				Totals by Year: 2	2021	(\$0.08)
					2020	\$9.49
					2019	\$8.43
					2018	\$7.67
					2017	\$6.32
					2016	\$3.55
					2015	\$2.87
					2014	\$0.03
					2013	\$0.08
					2013	\$0.10
					2010	\$0.10
					2009	\$0.11
					2008	\$0.12
				,	1997	\$0.16



# LANE COUNTY

### Fund Revenue Distribution For Period

District	Fund	Account	Description		Year	Period Revenue
GLENW	OOD WA	TER DISTRICT				
	67-6710	GLENWOOD WATER DISTRICT				
		67-6710-27101	Revenue		2020	\$68.52
					2019	\$60.26
					2018	\$51.11
					2017	\$43.29
					2016	\$23.06
					2015	\$17.98
					2014	\$0.22
					2013	\$0.60 \$0.70
					2011	\$0.70
					2010	\$0.68
					2009 2008	\$0.64 \$0.76
					2006	\$0.76 \$0.02
					1998	\$0.02
					1997	\$1.40
		67-6710-27102	Interest Revenue		2020	\$5.80
		07 07 10 27 102	interest revenue		2019	\$7.33
					2018	\$11.02
					2017	\$13.23
					2016	\$9.94
					2015	\$9.67
					2014	\$0.11
					2013	\$0.33
					2011	\$0.50
					2010	\$0.53
					2009	\$0.54
					2008	\$0.72
					2004	\$0.02
					1998	\$0.00
					1997	\$2.41
		67-6710-27103	Refund Interest Revenue		2021	(\$0.64)
				Fund	Total:	\$330.84
				District	Total:	\$330.84
				Totals by Year:	2021	(\$0.64)
					2020	\$74.32
					2019	\$67.59
					2018	\$62.13
					2017	\$56.52
					2016	\$33.00
					2015	\$27.65
					2014	\$0.33
					2013	\$0.93
					2011	\$1.20
					2010	\$1.21
					2009	\$1.18
					2008	\$1.48
					2004	\$0.04
					1998	\$0.09
					1997	\$3.81



# LANE COUNTY

### Fund Revenue Distribution For Period

From 09-01-2021 To 09-30-2021

District	Fund	Account	Description		Year	Period Revenue
HECETA	WATER	PUD				
	67-6715	HECETA WATER PUD				
		67-6715-27101	Revenue		2015	\$8.73
					2014	\$0.10
					2013	\$0.28
					2011	\$0.35
					2010	\$0.34
					2009	\$0.31
					2008	\$0.35
					2004	\$0.01
					1998	\$0.04
					1997	\$0.56
		67-6715-27102	Interest Revenue		2015	\$4.70
					2014	\$0.05
					2013	\$0.16
					2011	\$0.25
					2010	\$0.27
					2009	\$0.27
					2008	\$0.33
					2004	\$0.01
					1998	\$0.00
					1997	\$0.97
				Fund	d Total:	\$18.08
				Distric	t Total:	\$18.08
				Totals by Year:	2015	\$13.43
					2014	\$0.15
					2013	\$0.44
					2011	\$0.60
					2010	\$0.61
					2009	\$0.58
					2008	\$0.68
					2004	\$0.02
					1998	\$0.04
						Ψ0.04

\$1.53

1997



## Fund Revenue Distribution For Period

District	Fund Account	Description	Year	Period Revenue
JUNCTI	ON CITY WATER CONTROL D			
	68-6835 JUNCTION CITY	WATER CONTROL DISTRICT		
	68-6835-27101	Revenue	2020	\$111.45
			2019	\$96.86
			2018	\$76.68
			2017	\$62.22
			2016	\$30.24
			2015	\$22.56
			2014	\$0.25
			2013	\$0.64
			2011	\$0.76
			2010	\$0.74
			2009	\$0.67
			2008	\$0.75
			2004	\$0.02
			1998	\$0.08
			1997	\$1.14
	68-6835-27102	Interest Revenue	2020	\$9.42
			2019	\$11.79
			2018	\$16.56
			2017	\$19.05
			2016	\$13.04
			2015	\$12.16
			2014	\$0.13
			2013	\$0.36
			2011	\$0.54
			2010	\$0.58
			2009	\$0.58
			2008	\$0.71
			2004	\$0.02
			1998	\$0.02
			1997	\$1.97
	68-6835-27103	Refund Interest Revenue	2021	(\$1.04)
	00-0033-27 103	Refulta Interest Revenue	<del>-</del>	
			Fund Total:	\$490.93
			District Total:	\$490.93
			Totals by Year: 2021	(\$1.04)
			2020	\$120.87
			2019	\$108.65
			2018	\$93.24
			2017	\$81.27
			2016	\$43.28
			2015	\$34.72
			2014	\$0.38
			2013	\$1.00
			2011	\$1.30
			2010	\$1.32
			2009	\$1.25
			2008	\$1.46
			2004	\$0.04
			1998	\$0.08



## Fund Revenue Distribution For Period

District	Fund	Account	Description	Y	Year	Period Revenue
MARCO	LA WATE	ER DISTRICT				
	67-6725	MARCOLA WATER DISTRICT				
		67-6725-27101	Revenue	2	2020	\$4.93
				2	2019	\$4.17
				2	2018	\$3.30
				2	2017	\$2.67
				2	2016	\$1.35
					2015	\$1.00
					2014	\$0.01
					2013	\$0.03
					2011	\$0.03
					2010	\$0.03
					2009	\$0.03
					2008	\$0.03
					1997	\$0.03
		67-6725-27102	Interest Revenue		2020	\$0.42
					2019	\$0.50
					2018	\$0.69
					2017	\$0.81
					2016	\$0.60
					2015	\$0.54
					2013	\$0.02
					2011	\$0.02
					2010	\$0.02
					2009	\$0.02
					2008	\$0.03
		67 6705 07400	Defined Interest Devenue		1997	\$0.05
		67-6725-27103	Refund Interest Revenue		2021	(\$0.05)
				Fund T	Γotal:	\$21.28
				District T	Γotal:	\$21.28
				Totals by Year: 2	2021	(\$0.05)
				2	2020	\$5.35
				2	2019	\$4.67
				2	2018	\$3.99
				2	2017	\$3.48
					2016	\$1.95
					2015	\$1.54
					2014	\$0.01
					2013	\$0.05
					2011	\$0.05
					2010	\$0.05
					2009	\$0.05
					2009	\$0.06
				1	1997	\$0.08



### Fund Revenue Distribution For Period

MCKENZI			Description		Year	Period Revenue
		SADES WATER SUPPLY COR				
	67-6727		ATER SUPPLY CORP			
		67-6727-27101	Revenue		2020	\$2.51
					2019	\$2.10
					2018	\$1.76
					2017	\$1.44
					2016	\$0.74
					2015	\$0.55
					2013	\$0.01
					2011	\$0.01
					2010	\$0.01 \$0.01
					2009 2008	\$0.01 \$0.01
					1997	\$0.01 \$0.02
		67-6727-27102	Interest Revenue		2020	\$0.02
		07-0727-27102	interest Nevenue		2019	\$0.25
					2018	\$0.34
					2017	\$0.43
					2016	\$0.31
					2015	\$0.31
					2013	\$0.01
					2011	\$0.01
					2010	\$0.01
					2009	\$0.01
					2008	\$0.01
					1997	\$0.04
		67-6727-27103	Refund Interest Revenue		2021	(\$0.02)
				Fund	l Total:	\$11.09
,	73-6727	WATER DISTRICT BOND F	RETIREMENT			
		73-6727-27101	Revenue		1997	\$0.01
		73-6727-27102	Interest Revenue		1997	\$0.01
				Fund	l Total:	\$0.02
				District	Total:	\$11.11
				Totals by Year:	2021	(\$0.02)
					2020	\$2.72
					2019	\$2.35
					2018	\$2.10
					2017	\$1.87
					2016	\$1.05
					2015	\$0.86
					2013	\$0.02
					2011	\$0.02
					2010	\$0.02
					2009	\$0.02
					2008	\$0.02
					1997	\$0.08



## Fund Revenue Distribution For Period

From 09-01-2021 To 09-30-2021

District	Fund	Account	Description	Year	Period Revenue
RAINBO	W WATE	ER & FIRE DISTRICT			
	67-673	5 RAINBOW WATER & F	TRE DISTRICT		
		67-6735-27101	Revenue	2020	\$594.99
				2019	\$508.26
				2018	\$408.09
				2017	\$340.92
				2016	\$177.91
				2015	\$135.74
				2014	\$1.56
				2013	\$4.11
				2012	\$0.02
				2011	\$4.60
				2010	\$4.16
				2009	\$3.75
				2008	\$4.28
				2004	\$0.08
				1998	\$0.19
				1997	\$2.87
		67-6735-27102	Interest Revenue	2020	\$50.28
				2019	\$61.88
				2018	\$88.23
				2017	\$104.46
				2016	\$76.81
				2015	\$73.12
				2014	\$0.76
				2013	\$2.32
				2012	\$0.01
				2011	\$3.26
				2010	\$3.25
				2009	\$3.21
				2008	\$4.01
				2004	\$0.10
				1998	\$0.00
				1997	\$4.96
		67-6735-27103	Refund Interest Revenue	2021	(\$5.56)
				Fund Total:	\$2,662.63

Page 1



## LANE COUNTY

### Fund Revenue Distribution For Period

From 09-01-2021 To 09-30-2021

District	Fund	Account	Description	Year	Period Revenue
			District	Total:	\$2,662.63
			Totals by Year:	2021	(\$5.56)
				2020	\$645.27
				2019	\$570.14
				2018	\$496.32
				2017	\$445.38
				2016	\$254.72
				2015	\$208.86
				2014	\$2.32
				2013	\$6.43
				2012	\$0.03
				2011	\$7.86
				2010	\$7.41
				2009	\$6.96
				2008	\$8.29
				2004	\$0.18

1998

1997

\$0.19

\$7.83



### Fund Revenue Distribution For Period

District	Fund	Account	Description	Year	Period Revenue
RIVER RO	DAD WA	ATER DISTRICT			
	67-6740	RIVER ROAD WATER DISTRIC	т		
		67-6740-27101	Revenue	2020	\$398.95
				2019	\$340.62
				2018	\$280.61
				2017	\$228.65
				2016	\$118.24
				2015	\$89.05
				2014	\$1.09
				2013	\$2.82
				2012	\$0.01
				2011	\$3.08
				2010	\$2.92
				2009	\$2.60
				2008	\$2.98
				2004	\$0.07
				1998	\$0.24
				1997	\$3.41
		67-6740-27102	Interest Revenue	2020	\$33.72
				2019	\$41.48
				2018	\$60.70
				2017	\$70.06
				2016	\$51.03
				2015	\$47.96
				2014	\$0.54
				2013	\$1.59
				2012	\$0.01
				2011	\$2.19
				2010	\$2.29
				2009	\$2.23
				2008	\$2.78
				2004	\$0.08
				1998	\$0.00
				1997	\$5.89
		67-6740-27103	Refund Interest Revenue	2021	(\$3.73)
				Fund Total:	\$1,794.16



## LANE COUNTY

#### Fund Revenue Distribution For Period

From 09-01-2021 To 09-30-2021

District Fund Description Year **Period Revenue** Account **District Total:** \$1,794.16 Totals by Year: 2021 (\$3.73)2020 \$432.67 2019 \$382.10 2018 \$341.31 2017 \$298.71 2016 \$169.27 2015 \$137.01 2014 \$1.63 2013 \$4.41 2012 \$0.02 2011 \$5.27 2010 \$5.21 2009 \$4.83 2008 \$5.76 2004 \$0.15

1998

1997

\$0.24

\$9.30



# LANE COUNTY

### Fund Revenue Distribution For Period

District	Fund	Account	Description		Year	Period Revenue
SHANGE	RI LA WA	TER DISTRICT				
	67-6900	SHANGRI LA WATER DISTRICT				
		67-6900-27101	Revenue		2020	\$21.40
					2019	\$18.35
					2018	\$14.99
					2017	\$12.36
					2016	\$6.38
					2015	\$4.85
					2014	\$0.06
					2013	\$0.15
					2011	\$0.17
					2010	\$0.16
		67-6900-27102	Interest Revenue		2020	\$1.82
					2019	\$2.23
					2018	\$3.28
					2017	\$3.79
					2016	\$2.77
					2015	\$2.59
					2014	\$0.02
					2013	\$0.08
					2011	\$0.11
		07.0000.07400	B ( 11 ) B		2010	\$0.12
		67-6900-27103	Refund Interest Revenue		2021	(\$0.20)
				Fund	d Total:	\$95.48
				Distric	t Total:	\$95.48
				Totals by Year:	2021	(\$0.20)
					2020	\$23.22
					2019	\$20.58
					2018	\$18.27
					2017	\$16.15
					2016	\$9.15
					2015	\$7.44
					2014	\$0.08
					2013	\$0.23
					2011	\$0.28
					2010	\$0.28



### Fund Revenue Distribution For Period

From 09-01-2021 To 09-30-2021

District	Fund	Account	Description	Year	Period Revenue
			Repo	rt Total:	\$1,205,602.50
			Totals by Year:	2021	\$63,936.16
				2020	\$263,652.32
				2019	\$233,975.92
				2018	\$204,983.26
				2017	\$197,755.59
				2016	\$111,269.89
				2015	\$103,567.73
				2014	\$1,224.02
				2013	\$3,145.66
				2012	\$14.25
				2011	\$3,807.63
				2010	\$3,904.00
				2009	\$3,861.86
				2008	\$4,412.82
				2004	\$108.73

(End of Report)

1998

1997

\$100.00 \$5,882.66